Covid-19 US cases by counties following political rallies

The list of rallies is from https://en.wikipedia.org/wiki/List_of_post-election_Donald_Trump_rallies where I have added the county, its population, plots of the daily confirmed cases on the host and adjacent counties, and some observations.

Method

We are interested in whether some of these events may have served as 'super-spreader' events.

The raw data we analyze is the Johns Hopkins University daily confirmed cases data for the US available at: https://raw.githubusercontent.com/CSSEGISandData/COVID-19/master/csse_covid_19_data/csse_covid_19_time_series/time_series_covid19_confirmed_US.csv

The question is whether there was a significant rise in daily confirmed Covid-19 cases after the rally, in particular in the 2-14 days following the rally (according to the CDC, Sep 18, 2020: "Symptoms may appear 2-14 days after you were exposed to COVID-19").

We have not analyzed the more recent rallies following President Trump's experimental treatment at the Walter Reed hospital for the virus, since there is insufficient delay compared to the 14 day incubation period, to clearly identify a rally's impact.

The social distancing at the rallies was minimal, and not everyone wore masks, see for example, the photos below taken at the Oshkosh rally.



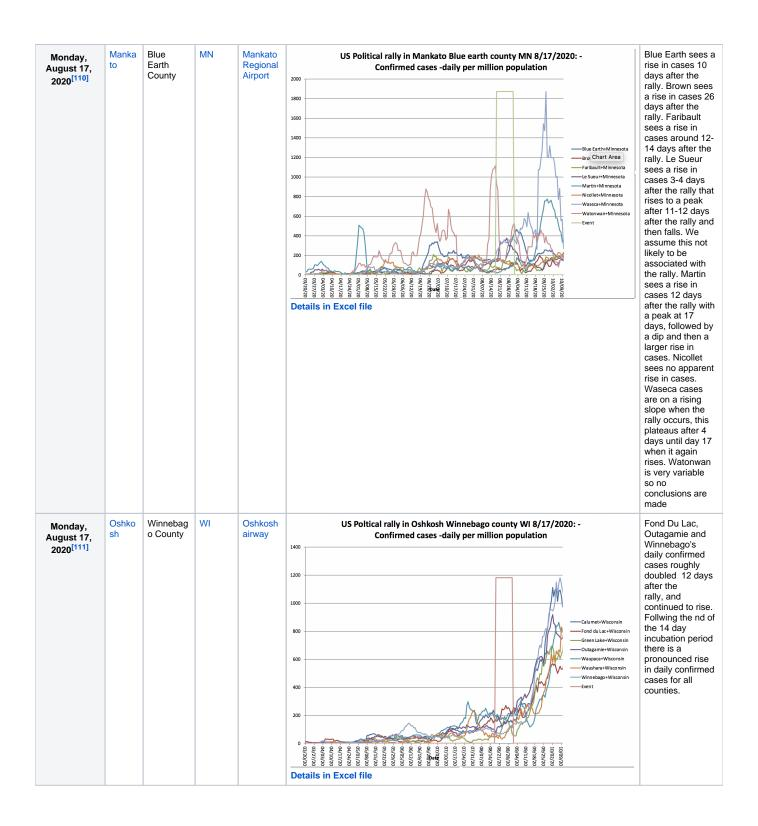


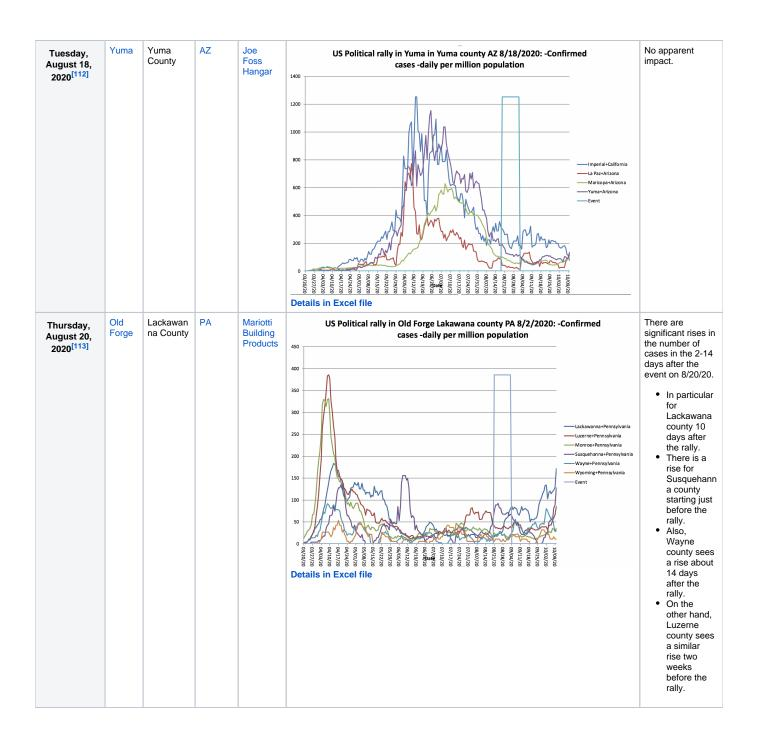
Results

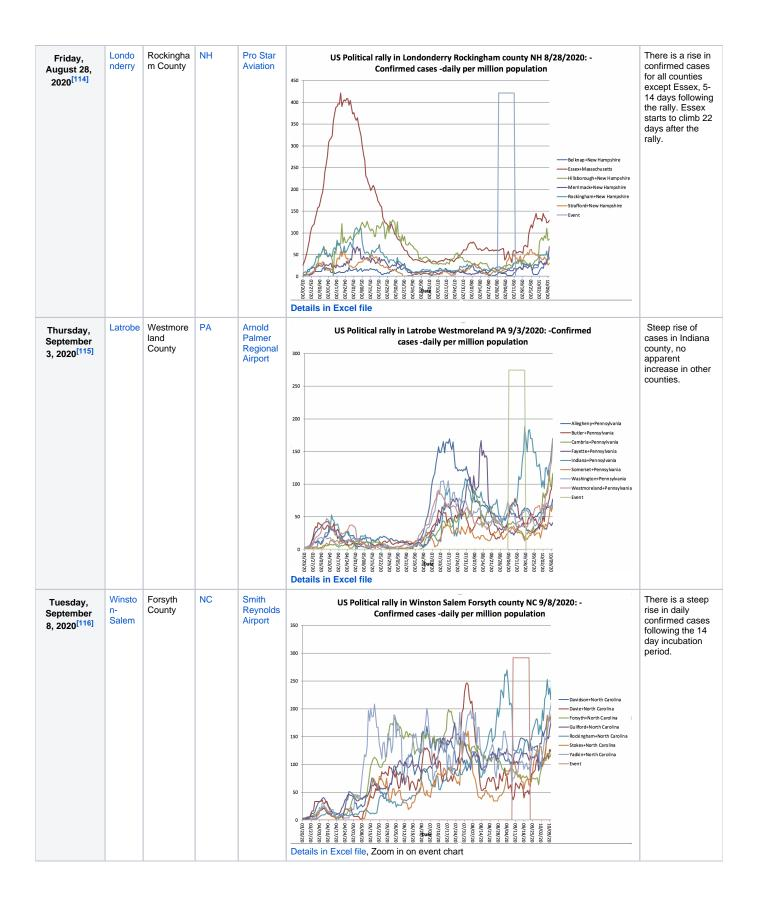
The links "Details in Excel file" in the table below (derived from https://en.wikipedia.org/wiki/List_of_post-election_Donald_Trump_rallies), provide access to Excel worksheets and charts of daily confirmed cases for each county plus identification of the event's starting date followed by a 14 day incubation period.

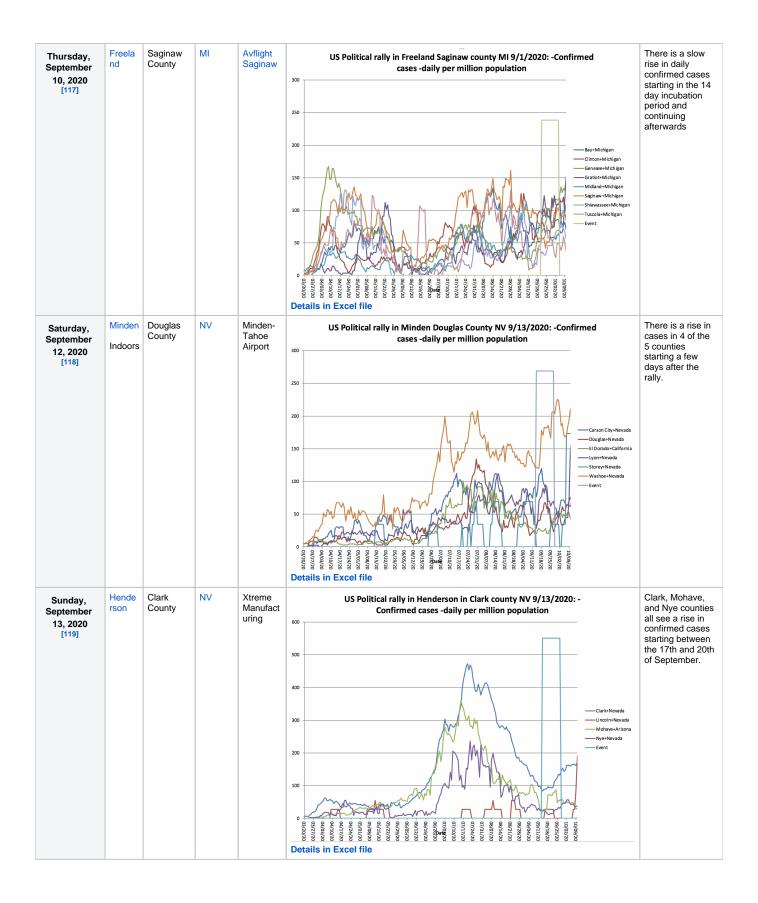
On clicking the "Details in Excel file" link it will prove access to the Excel workbook. On opening the workbook, open the Chart1 tab. You can move the mouse over a chart's line to get the date, value and county for the line.

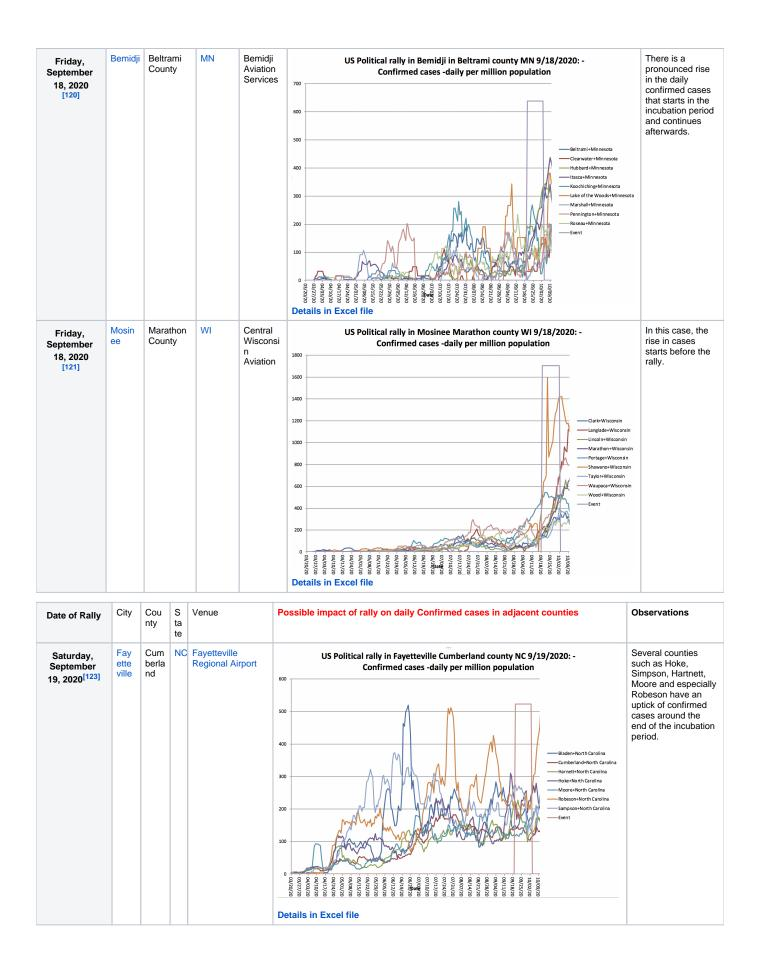
Date of rally	City	County	State	Venue	Possible impact of rally on daily Confirmed cases in adjacent counties	Observations
runy						

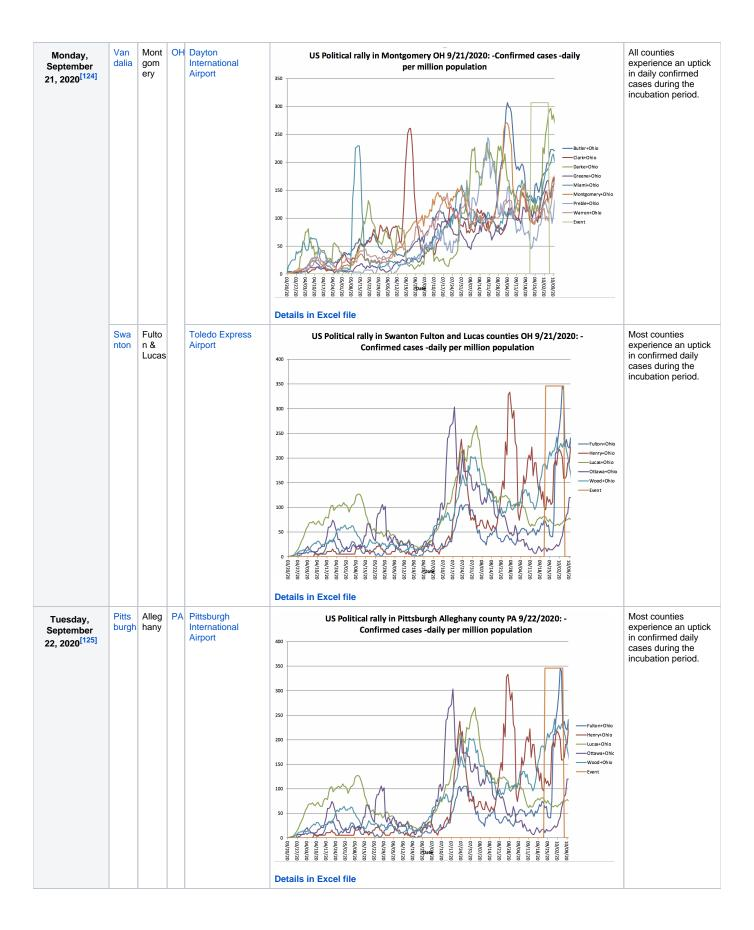


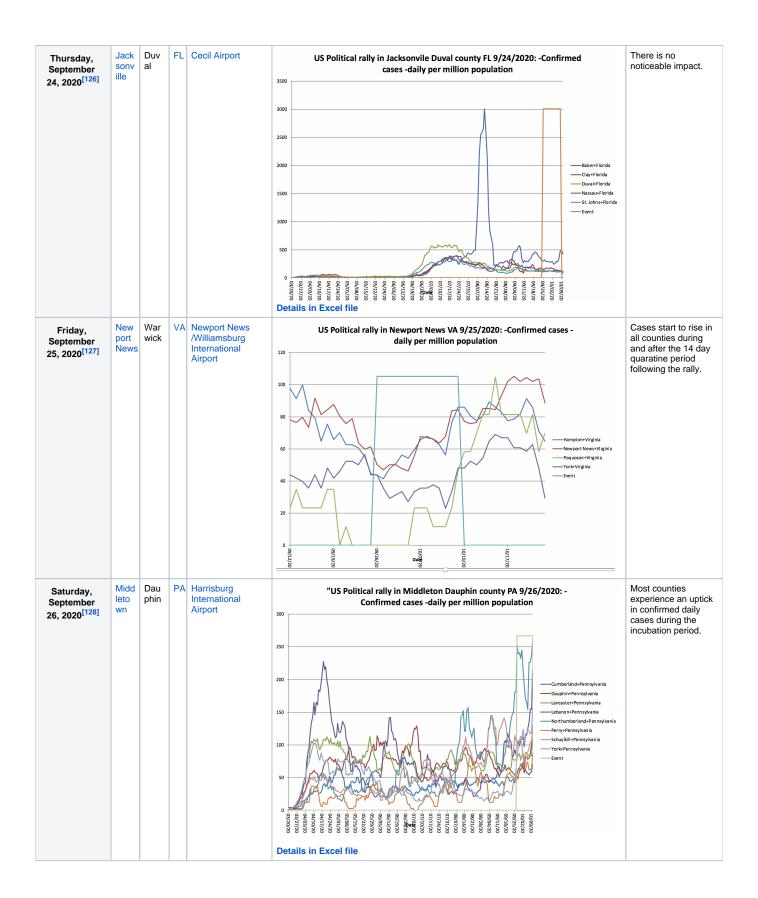












Wednesday, September 30, 2020 ^[129]	Dulu th	St Louis	MIN	Duluth International Airport	US Political rally in Duluth St. Louis county MN 9/30/2020,: -Confirmed cases -daily per million population	Most counties experience an uptick in confirmed daily cases during the incubation period.
Monday, October 12, 2020 ^[130]	Sanf	Sem	FL	Orlando Sanford International Airport		
Tuesday, October 13, 2020 ^[131]	Joh nsto wn	Cam bria	PA	John Murtha Johnstown- Cambria County Airport		
Wednesday, October 14, 2020 ^[131]	Des Moin es	lowa	IA	Des Moines International Airport		
Thursday, October 15, 2020 ^[132]	Gre envil le	Pitt	NC	Pitt-Greenville Airport		
Friday, October 16, 2020 ^[133]	Ocala	Mari on	FL	Ocala International Airport		
	Mac on	Leon	GA	Middle Georgia Regional Airport		
Saturday, October 17, 2020 ^[134]	Mus keg on	Mus kegon		Muskegon County Airport		
	Jan esvil le	Rock	WI	Southern Wisconsin Regional Airport		
Sunday, October 18, 2020 ^[135]	Cars on City	Cars on City	NV	Carson City Airport		
Monday, October 19, 2020 ^[136]	Pres	Yav apai	AZ	Prescott Regional Airport		
	Tucs	Tusc on		Tucson International Airport		
Tuesday, October 20, 2020 ^[137]	Erie	Erie	PA	Erie International Airport		
Wednesday, October 21, 2020 ^[138]	Gast	Gast	NC	Gastonia Municipal Airport		
Friday, October 23, 2020 ^[139]	The Villa ges	Sum ter	FL	The Villages Polo Club		

	Pen saco la	Esca mbia		Pensacola International Airport	
Saturday, October 24, 2020	Lum bert on	Rob eson	NC	Robeson County Fairgrounds	
	Circl eville	Pick away	ОН	Pickaway Agriculture and Event Center	
		Wau kesha		Waukesha County Airport	
Sunday, October 25, 2020	Man ches ter	Hillb orou gh	NH	Manchester- Boston Regional Airport	

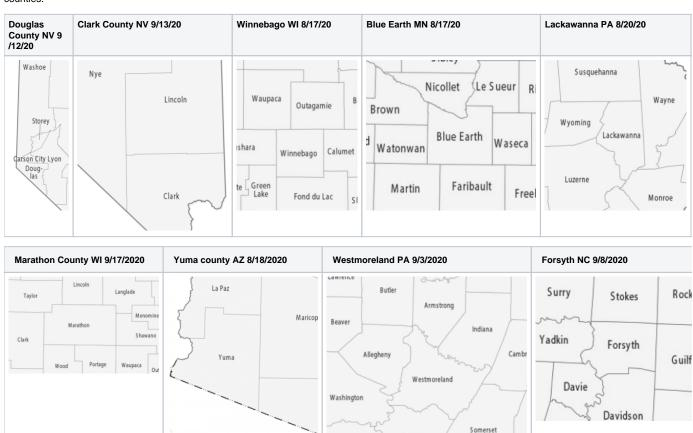
The Excel files come from a library of Excel workbooks illustrating the impact of COVID-19 on many different areas of the world.

Montgomery OH 9/21/20

Possibly Impacted counties

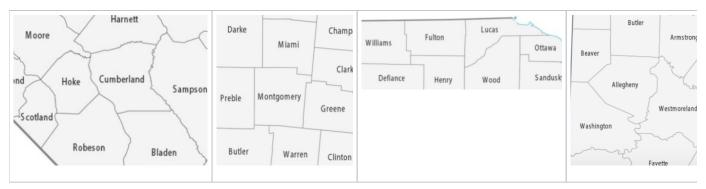
Cumberland NC 9/19/20

We looked at the adjacent counties in the same state or neighboring state (using https://gisgeography.com/us-county-map/) where we see the following counties.

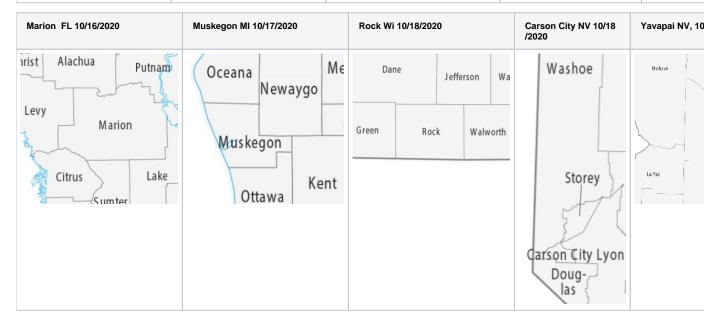


Fulton & Lucas OH 9/21/2020

Allegheny PA 9/22/2020







Also see

- https://time.com/5865890/oklahoma-covid-19-trump-tulsa-rally/
- https://www.axios.com/trump-rally-fined-violating-covid-guidelines-1566236b-0177-4407-b139-a7f69c11db66.html
- https://thenevadaindependent.com/article/nevada-health-officials-predict-uptick-in-covid-19-cases-following-labor-day-weekend-crowds-trump-rallies
- https://www.usatoday.com/story/news/investigations/2020/10/22/trumps-campaign-made-stops-nationwide-then-coronavirus-cases-surged/3679534001/