20181211 PingER Team Meeting

Time & date

This meeting: Tuesday December 11th at 10 pm Pacific time; Wednesday December 12th, 2018 11:00 am Pakistan time; 11:30 am India time; 2: 00 pm Malaysian & Guangzhou time; 1:00pm Thailand time; 6:00 am Jordan time (I think)

Format

New items and updates are in boldface.

Coordinates of team members:

See: http://pinger.unimas.my/pinger/contact.php

· Need to add Umar and Dr. Taha - Johari

Attendees

Invitees:

Wajahat Hussain-, Taha (SEECS), Saqib+ (GZHU); Johari (UNIMAS); Adib (UUM); Dr. Charnsak Srisawatsakul- (Ubru), Les+, Bebo+, Umar+

. + Responded via Doodle will attend; - Responded via Doodle but unable to attend on this date;

Actual Attendees

Umar, Saqib, Bebo, Les

Others

Administration

- Membership of pinger-my is in https://groups.google.com.
- Bebo pointed out that the International Web Conference will be in San Francisco in 2019 (see https://www.wikicfp.com/cfp/servlet/event.showcfp?eventid=77195©ownerid=85335). There are a whole range of topics. He would love to see something submitted related to PingER.
 - Maybe something on Android PingER and potential uses.
- This meeting was scheduled with the aid of a Doodle poll.
 - It was by Zoom

Use of Zoom

Example from a Scheduled meeting

Our standing meeting is scheduled for Tuesday 12/11/2018. Below are the details:

Topic: PingER Standing Meeting

Time: Dec 11, 2018 8:00 PM Pacific Time (US and Canada)

Join from PC, Mac, Linux, iOS or Android: https://stanford.zoom.us/j/185360638

Or iPhone one-tap (US Toll): +18333021536,,185360638# or +16507249799,,185360638#

Or Telephone:

Dial: +1 650 724 9799 (US, Canada, Caribbean Toll) or +1 833 302 1536 (US, Canada, Caribbean Toll Free)

Meeting ID: 185 360 638

International numbers available: https://zoom.us/u/ahOEmUAil

Meeting ID: 185 360 638 SIP: 185360638@zoomcrc.com

How to setup and use Zoom:

To use the software, you would have to download the Zoom client (and installed if prompted). The instructions to do so are listed here: https://zoom.us/download#client_4meeting

The instructions about setting up the software are listed at the URL below. You may want to create an account if you do not have one already. If you are invited to a meeting (i.e., you are not hosting the meeting), you are not required to create an account; you can simply join the meeting using the meeting ID. https://support.zoom.us/hc/en-us/articles/201362033-Getting-Started-on-PC-and-Mac

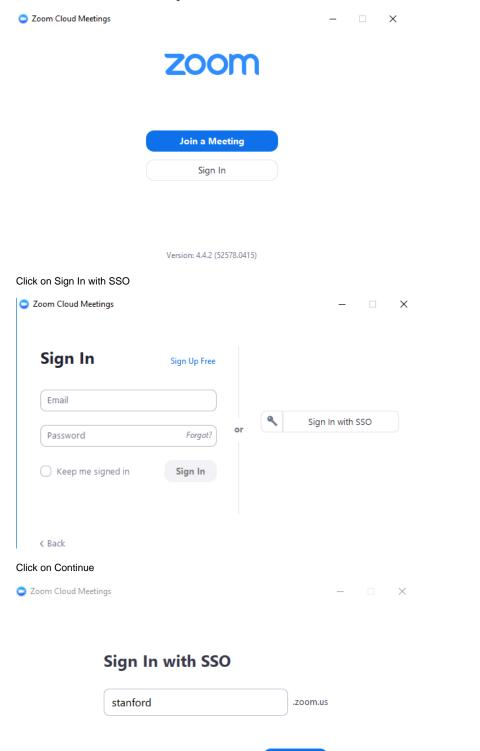
Please let me know if you have any questions.

Regards,

Umar

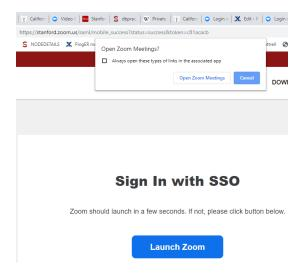
Scheduling a meetingTo use the software, you would have to download the Zoom client (and installed if prompted). The instructions to do so are listed here: https://zoom.us/download#client_4meeting

Start the Zoom client and click on Sign In:

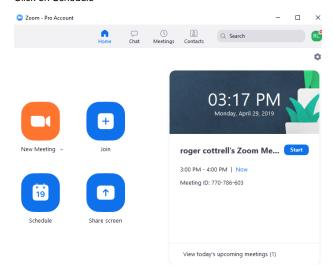


Continue

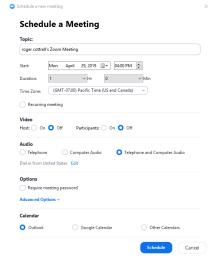
I do not know the company domain



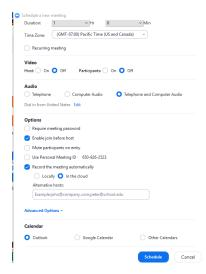
Click on Schedule



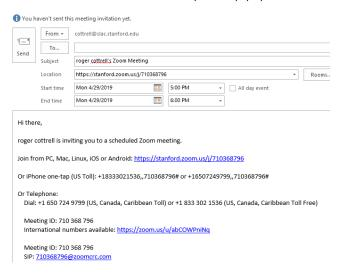
Select the Start date & time, the duration, leave Video alone (Off, Off), leave on Audio Telephone and Computer Audio, Click on Advanced Options



Click on Record the meeting automatically and In the cloud, Click on Schedule



After a short while an email invitation template will pop up



Send this To the pinger-my email list.

The use of Zoom was very successful, the instructions (above) were clear, we could hear each other clearly, we had large postage stamps showing video of each person, Les shared his screen showing the meeting notes, we successfully experimented with the leader muting others, we were able to also use a text chat feature. We will use this in the future instead of Skype. In particular, we have a scheduled meeting with the Jordan team at 8:00 pm 12/12/2018. Currently, there will be a different URL for each meeting of the form https://stanford.zoom.us/j /185360638 where the 185360538 will vary from meeting to meeting.

Action Items from previous meeting

- Figuring out how to move forward with the Android PingER project, in particular, scheduling a Skype meeting awaits Amity. Email reminder to Amity 12/6/2018. No response.
- Wajahat: will provide a list of working or potentially working (e.g. being worked on) Pakistani MAs to Les. They are working on nodes as of email 10/6/2018.
- Johari: enter Umar and Dr. Taha into http://pinger.unimas.my/pinger/contact.php, Les sent reminder email 10/3/2018. No progress 11/16
 /2018

Jordan (last update 11/19/2018)

Bebo, possible interest in an MA in Jordan - 10/9/2018. It is a university of Science and Technology.

- Bebo sent the Home page: http://www-iepm.slac.stanford.edu/pinger/, plus Remote Host site invitation letter template, Monitor Host site invitation letter template:(txt, doc), form to register a host to the contact.
- Dr Shadi Aljawarneh (<shadi.jawarneh@yahoo.com> skype ID shadi Jawarneh) is unable to attend this week. He has been out of the
 country, since a week for a program collaboration in India and is busy during next days in this program. It is possible that his students
 are working on installing the PingER MA. If possible, one of his students could join the upcoming meetings. We sent an invite, received
 a reply and have scheduled a Zoom meeting 8:00pm 12/12/2018 PST. A reminder was sent by Umar to the Jordan team requesting
 confirmation.

- · At the previous meeting we discussed the many uses of PingER data including:
 - o the impact on network performance of events such as earthquakes, tsunamis, civil uprisings, the world cup,
 - o exploring the data semantically e.g. byLinked Open Data
 - Correlations with other indices such as economics, human development.
- · We also discussed:
 - development of new low cost, low power PingER Measurement Agents (MA) utilizing Android devices.
 - the possibilities of developing/utilizing a decentralized logging/analysis/presentation structure using BlockChain. This would reduce the dependence on SLAC.

Amity (Updated 8/6/2018, No update 9/6/2018)

Amity MA is unreliable so using it for a case study does not appear fruitful. Les is working with Amity to try and understand this unreliability
(emails to Amity 10/6/2018, 12/6/2018), they say "There is an internet problem we are taking care of it and will get back soon". Meeting planned
soon (email reminder sent 12//6/2018), no response.

Thailand (No update 8/9/2018, No update 9/6/2018, No update 11/19/2018)

Charnsak is looking at a host in Champasak University, Chan Parsa province in Laos as a potential site for a PingER MA. Charnsak just got approved to make contact with the Champasak University. He expects to set up the MA in the next 4-5 months (say towards end 2018). It also depends on the partner university, and there may be a lot of paperwork.

Email requesting update sent 12/6/2018.

UNIMAS (No update 8/9/2018, no update 9/6/2018, no update 10/7/2018, no update 11/19/2018, 12/11/2018)

Need to add Umar Kalim to http://pinger.unimas.my/pinger/contact.php. From the 7/5/2018 meeting: Johari can't ssh into the server so he will go to it on Monday. He will also upload the new UNIMAS PingER website next week.

Sent reminder emails 8/6/2018. 9/3/2018.

UUM (No update 8/9/2018, No update 9/6/2018, 11/19/2018, 12/11/2018))

Les has sent Adib updates to Figs 3, 4, 5 to extend out to 2018. This is for the paper Socio-economic Development Indices and Their Reflection on Internet Performance in ASEAN Countries

Adib will submit the paper to World Development: https://www.journals.elsevier.com/world-development

NUST:

Wajahat was unable to attend but provided the following update 12/8/2018

- "We have been aggressively pursuing the three nodes(121.52.146.180 (kohat.edu.pk) down since Nov 22/2017; cae.seecs.edu.pk last time we were able to gather any data was September 2nd 2018; and pinger.isra.edu.pk no data since 5th Sept 2018, so it is a candidate to Disable). It appears to me that the participating institutes have started to lose interest in the project. Anyhow, we will keep pushing. Maybe a letter of appreciation from SLAC might rejuvenate their energies. What is your opinion?
- We also need to formulate some research problems that have the potential of appearing in some well-known places. This might help in attracting NUST students which is getting harder these days. I need your help in this regard."

UAF/GHZU (Updated 11/19/2018)

- Saqib's future at GZHU will be much clearer after November, current contract expires February 2019. Saqib reports that things are still unsure, his current contract cannot be renewed.
- Gathering data is no longer working. Saqib tried to make the Beijing MA live again. However, he has little control over it as it is in the CERNET cloud. The traceroute server still works. We have given up on the MA. It has been Disabled.

PingER at SLAC

PingER IPV6 support

- Les disabled the GZHU Beijing MA.
- There was a discussion on GDPR and possible implications for PingER. The PingER-my email list is a Google email list, we believe
 people can remove themselves. There may be some other implications however, we are not aware of them.

Host	State	last seen	Status
pinger.gzhu. edu.cn	Is not working	10/20 /2018	
pingersonar-um. myren.net.my	No response	6/26 /2018	
pinger.isra.edu.pk	Down, it came up Sep 2-4, 2018. It is pinging, however, all the targets are not responding after 31 tries, email sent to Wajahat 9/18/2018. As of 10/14/2018 it is not pingable.	March 6, 2018	
pingeramity.in	It has been working since 28th July. It is unclear how stable it is. It is down again 9/5/2018. Worked again from 9/24/2018 to 9 /28/2018. Emailed Amity requesting clarification 10/3/2018. They are looking at it.	April 27, 2018	

Context:

• Is there any statistical difference between ICMP and TCP Ping? The context here is the Internet (not data center). This is important because the network stack is different (e.g., MPI over infiniband) and latencies are significantly less.

Questions:

- Why should we focus on minimum RTT instead of average RTT
 - o Min RTT essentially reflects fixed delay, while average RTT subsumes variations and path load
 - Link to raw results with minRTT results: https://drive.google.com/open?id=1ZPgljFCDFcsVUxEFA6NYMjhayoqYtMYi
- Are the R plots generated using minRTT?
 - Averages and computed. Min RTT is available. Scripts need to be updated to use minRTT.
- What is the breakdown of latency between endpoints? If there is a difference, is it because of the type or location of the source? What if the source of traffic was not SLAC? Is there a correlation with the distance between the endpoints?
 - Latency for an echo packet to travel up the stack and back down is about 3.75 micro seconds (see StackMap https://www.usenix.org/conference/atc16/technical-sessions/presentation/yasukata). As expected, this is negligible when considered with milli second latencies. The remaining components would be propagation and queuing delay. As we can not breakdown the two in a public network without using an active look like
 - To replicate use system tap. See: https://unix.stackexchange.com/questions/419449/how-can-i-determine-if-a-latency-is-due-to-a-driver-or-the-scheduler
 - o pathchirp etc, we'll continue to consider these as a single component.
- Are the differences limited to a particular region? How do we determine/understand if traffic prioritization is implemented? Test in a
 controlled environment to avoid variables such as traffic prioritization, queuing delay due to cross traffic. Review the time series of
 latencies for both ICMP and TCP ping, instead of averages?
 - It may be that end hosts which are farther away have larger variances and thus the pronounced differences.
- Is there a difference between IPv4 measurements vs. IPv6.

Next Meeting

Next meeting: There will be a Doodle poll. January week of 14-18, 10 pm Pacific time (Nb now on winter time); a day later 11:00 am Pakistan time; 11:30 am India time; 2:00 pm Malaysian & Guangzhou time; 1:00 pm Thailand time; 8:00 am Jordan time. (I think). We moved the time forward by 2 hours to accommodate the time in Jordan.

Old information

NUST moved here 12/8/2018

Wajahat proposes to get a list of the new Universities in Pakistan and contact them encouraging them to participate in PingER and set up MA. They have made a list of new university sites, communications networks, Labs in different regions of Pakistan (especially the remote regions) and will make contact.

- The list of new universities is ready. Just need resources to engage them.
- Les pointed out that several Pakistani MAs have been disabled, i.e. the data is no longer gathered from them. From Wajahat 10/6/2018. "We are
 working on the nodes you have mentioned. The intern is new and trying hard to understand the programs. Hopefully within a week he will start
 repairing the nodes."
 - Wajahat will provide a list of working or potentially working Pakistani MAs to Les, and if they are not enabled, Les will enter or re-enable
 the gathering of data from these MAs.

SLAC was unable to gather data from:

- 121.52.146.180 (kohat.edu.pk) down since Nov 22/2017. Wajahat recommends continuing at least until the new student is up to speed (3/8 /2018). No data available 3/24/2018. Disabled 10/3/2018. Wajahat emailed 10/12/2018.
 - o pinger.kohat.edu.pk status is that the concerned person is on leave and the other person doesn't know any status of the system at site.
- cae.seecs.edu.pk last time we were able to gather any data was February 27th. Disabled 8/19/2018. Wajahat emailed 10/12/2018. For several months we were unable to gather data from pinger.isra.edu.pk starting 3/6/2018, also it did not ping. Then it started working as of September 2nd, 2018 and we gathered data for 3 days. Failed again starting on Sept 5th. At this time (Sept 6th) it was pinging, however, all pings failed (i.e. no response after 31 pings). Now (10/14/2018) it is not pingable.

- cae.seecs.edu.pk status is that the system at node is totally out of order. The system isn't in working condition. The concerned person there requires full technical support on how the linux can be installed and used. He knows windows only. He also requires all the support on making the system run the pinger scripts etc.
- Wajahat now has a permanent staff engineer so that person can be trained on how to manage MAs and possibly improve the installation process.
 How is it going? What Pakistani hosts are now working, do I need to re-enable any hosts. The only hosts we try to gather data from are seen in http://www-iepm.slac.stanford.edu/monitoring/checkdata/. They are:
 - comsatsswl.seecs.edu, maggie1.seecs.edu.pk, maggie2.seecs.edu.pk, monitor.seecs.edu.pk, pinger.isra.edu.pk (no data since 5th Sept 2018, so it is a candidate to Disable), pinger.nwfpuet.edu.pk, pinger.vu.edu.pk

GZHU moved 11/28/2018

Blockchain

- Looking into moving PingER to a "blockchain" database good for decentralizing distribution of data. Monitoring sites would then be able to write to a distributed ledger. This would change the architecture to a more peer to peer architecture. It helps with continuity of PingER since reduces dependence on a single site (SLAC). See BlockChain in Future PingER Projects. Bebo sent several references to Saqib who has looked at them. We could start with real-time data without including the whole archive, i.e. in parallel to the continued centrally managed archive. It would be a private Blockchain and hence not be as compute intensive as a public blockchain.
- There was a meeting to discuss blockchain possibilities, see 20180709 PingER Meeting on Blockchains.
- Bebo's impression is that Saqib will lead in putting the ides in his paper into practice. Saqib will need some students. Saqib is OK with this. He has 2 masters students but they are working in different areas. Maybe NUST can assist with this. Saqib's partner gave a talk/paper on work so far at the New York meeting on July 31st. The talk went fine but there were not many comments/questions.
- Saqib is pursuing PingER and Blockchain. He is looking at different references shared by Prof. Bebo and the implementation details using
 Hyperledger Fabric. Saqib is looking at making a test implementation. The blocksize will be 2MB-10MB. It does not appear to be computationally
 expensive. He will start testing with Internet of Things measurements such as humidity and temperature
- There was a discussion on the use of DataBases and whether they could be avoided by caches. Hyperlogic keys are not in an SQL DB, basically, it appears like a cache. There was a question whether a 10MB block would be adequate for PingER. For example, PingER from SLAC has about 700+ targets, the measurements are each 30 mins (48/day) and for pings of 100B and 1000 Bytes i.e. 2*48*700 measurements and each measurement is ~ 140Bytes, so a day's sets of measurements from just SLAC is ~ 10MBytes. We could choose to ignore the 1000Byte pings which would reduce it to ~ 5MBytes/day. The latency of retrieving a block is proportional to the block size. Things will be clearer after the test set up is in use.

IPv6 measurements

- There are now several months of IPv6 PingER measurements from GZHU/BJ, UBRU and SLAC. It is time to think about in-depth analysis of the data.
- The PingER measurements would provide longer time spans where one might look for changes with time such as diurnal changes, impact of holidays, anomalies etc.

Thailand moved 11/17/2018

We need to think about how to handle these hosts with both IPv4 and IPv6 addresses. We could do nothing, the simplest solution. Or we could move towards moving to the future and simply change the IPv4 addresses to IPv6 addresses. In a few cases, we may be able to find two hosts at a site or two names for the same host (i.e. an A and a CNAME record), using an IPv4 address on one and an IPv6 on the other. This is the next simplest solution. Doing this loses having a historical record of a target with both an IPv4 and IPv6 address. Umar and Les have some scripts that enable comparisons to be made between access to a host via its IPv4 and its IPv6 address without using the PingER data. An alternative would be to also have a pseudo name for such ambiguous hosts, another would be to modify the database schema. Both of the latter two would require changes to the code in several places. Another alternative might be to create a second record using either the IPv4 or IPv6 address as the name. This requires no changes to the code but is pretty unpleasant. If one could find a CNAME as well as the regular name (A reg) then one could use the CNAME for one of the addresses and the regular name for the other address.

Looking at a spreadsheet of 155 perfSONAR hosts from Saqib, Les found 3 that have a CNAME. From these Les has added perfSONAR nodes
planchet.heanet.ie and perfsonar.ndsu.NoDak.edu to NODEDETAILS the PingER meta database using the A record with the IP address and the
CNAME with the IPv6 address.

Amity moved 11/17/2018

The Android version of the PingER MA,is described with comments at ePingER on Android Native - Amity project (this a proposal/description from Aayush Jain)

- It describes a multipurpose, stand-alone device that can be widely distributed, something that we have brainstormed about for a long time.
 - We agreed to request Amity to share the App and instructions with us; we will look at installing on a jailbroken Android phone at the San Francisco end and try it out.
 - They are working on a paper. They sent a 1st draft they have sent to Bebo and Les that we responded to 10/6/2018, a 2nd draft was responded to by Bebo and Les 10/13/2018. It has been submitted to EasyChair.
 - They will be attaching the android app for review after testing it again.
 - Topher feels that the Android app (when completed and vetted by his team) could easily be installed as a default service on his rainforest monitors (certainly future ones, not devices already in place). Merging the service data that he already collects with that unique to PingER has the potential to lead to some interesting results.
 - Also August 16th and again September 3rd, then October 6th and October 13th proposed a meeting between: Bebo, Umar and Lesand the Amity folks.
 - 10/24/2018: Proposed: attend a regular one hour meeting of the pingER team: Next meeting: Tuesday, November 6th 8 pm Pacific time (Nb now on winter time); Wednesday, November 7th, 2018 9:00 am Pakistan time; 12:00 noon Malaysian &

Guangzhou time; and 11 am Thailand time, 9:30 am Indian time. The downside is that the focus would be on several PingER matters as well as Amity. However, maybe that is a good way to get started. To do this we would need thier Skype ID. I found an ID Sai Sabitha in noida, India, and we appear to have a mutual contact. I left a message.

- The topics are:
 - Amity's documents describe a multipurpose, stand-alone device that can be widely distributed, something that we
 have brainstormed about for a long time.
 - Bebo mentioned it to Topher (the Princpal Investigator of the RainForest project) and he feels that the Amity PingER
 /Android app (when completed and vetted by Topher's team) could easily be installed as a default service on his
 rainforest monitors (certainly future ones, not devices already in place). Merging the service data that he already
 collects with that unique to PingER has the potential to lead to some interesting results.
 - O How should we proceed?
 - We (Topher and the PingER team) agreed to request Amity to share the App and instructions with us; we will look at installing on a jailbroken Android phone at the San Francisco end and try it out.
 - We also need to finish up the proxy acquisition of data from the Android MAs. A first step is outlined inhttps://c onfluence.slac.stanford.edu/display/IEPM/Proxy+support+for+PingER.
 - A later step is to look at, evaluate and find resources to implement the ideas expounded in the Future Proposals section of the paper you are working on (see below)
 - Also encourage Amity to put together a paper. This appears to have been completed.
 - Google Firebase Application (see below).
- The paper has an interesting suggestion for a way forward TOPIC to discuss
 - Firebase Application: The need for a proxy server can be completely eliminated by shifting to a cloud-based architecture for managing files. Instead of SLAC pulling in the generated txt files from MAs around the world, the MAs can themselves push these files to a centralized application server hosted on the cloud; which makes it easier for SLAC to access files as per their need.

Considering the great degree of integration capabilities Google offers with its products, the flexibility arising from using the Google Cloud Platform would be pronounced. Google's Firebase is a mobile and web application development platform that provides developers with a variety of tools and services to help develop high-quality apps, that can scale easily as per changing demands, and which delivers 99.99% uptime. The Firebase SDK allows mobile app developers to quickly add critical and reliable functionality to their applications in a short time. The recommended option here would be to leverage the Cloud Storage for Firebase that allows robust uploads and downloads onto the Google Cloud Storage buckets. Apart from the user authentication module that comes bundled with Firebase, developers can also declare file security parameters so as to allow only certain file types to be uploaded. Having all user uploaded files in one place will then enable SLAC to access and process files as and when needed. Server-side processing can be done on the Google Cloud Platform as well, thereby eliminating any need for SLAC to maintain its own physical infrastructure. This form of implementation can be highly beneficial in any kind of region of the world, also including remote places, like deep inside tropical rainforests, or places that have recently been hit by a natural calamity. As this implementation model is not dependent on any local measuring agent, the android mobile apps can directly deliver data to SLAC over any form on internet connection in minimal time with high reliability.

- Bebo agrees it is another reduction on independence from SLAC.
- It is unclear whether it would work for China since Google services are not available there.
- Is it only free for low utilization.
 - o Might work for a cache for the latest data, but not for all archived PingER data (hundreds of GB).
- It was developed for Android applications, might be good for Android/PingER
- There may be traffic limits.
- Umar suggests try for one node and see how it works out in practice

Umar looking at extending the comparison IPv6 vs IPv4 ping RTTs and TCP vs ICMP/ping RTTs. Last update 6/7/2018

- · See Towards Analysis of ICMP vs TCP Ping Latencies Umar
 - Looked into Traffic Differentiation Rate Limiting vs. Traffic Prioritization (QoS)
 - Conclusions:
 - Min RTT essentially reflects fixed delay, while average RTT subsumes variations and path load
 - TCP Segment drops manifest as large increases in delay
 - QoS can be implemented in at least two ways:
 - When priorities are implemented, ICMP packets will only be dropped if ICMP quota is full and link is congested, otherwise ICMP traffic is allowed to go beyond quota
 - When rate-limits are implemented, ICMP packets will be dropped when ICMP quota is met, even if links are not congested
 - Path loads dictate latency estimates: With weighted QoS implementations, loaded links depress ICMP
 - Found relevant papers and technical reports. The intent here is to understand the components of latency to help with the
 evaluation.
 - Y. Zhang, N. Duffield, V. Paxson, S. Shenker, On the Constancy of Internet Path Properties, in ACM SIGCOMM Internet Measurement Workshop 2001
 - A. Acharya, J. Saltz, A Study of Internet Round-Trip Delay, Univ of Maryland, Tech Rep. CS-TR-3736
 - M. Allman, V. Paxson, On Estimating End-to-End Network Path Properties, in ACM SIGCOMM 1999
 - V. Paxson, G. Almes, J. Mathis, Framework for IP Performance Metrics
 - Setup NeuBot and experimented with tests but wasn't able to find useful examples of traffic differentiation (see https://www.measurementlab.net/tests/)
 - Skimmed Glasnost to understand traffic shaping (see http://broadband.mpi-sws.org/transparency/glasnost.php and https://github.com/marcelscode/glasnost)
 - [Not Relevant] Miscellaneous notes on ICMP Traceroutes, MPLS tunneling & ICMP (see http://cluepon.net/ras/traceroute.pdf),
 Measuring Performance
 - o IPv6 results gathered using ping-vs-tcp.pl script. About 56 nodes with IPv6 addresses, 14 of which responded with Npings
 - IPv4 results gathered from SLAC and Virginia Tech
 - SLAC's batch may be downloaded here (approx. 24 MB)
 - Skimmed results; findings are pretty much the same as before
- Pending
 - o Identified relevant events in the network stack that highlight timing (_RECVFROM, _RECVMSG, _IP_RECV, _NETIF_RX etc.). Looking for instrumentation that enables us to measure timestamps. We also need to figure out how to determine whether ICMP & TCP traffic are treated differently? and then how to measure the difference?

- perf-tools allows us to measure transport events
- If we could assume that the path for ICMP & TCP through the network is the same, then the only difference between two (controlled) tests would be the time spent in the transport layers. This can be measured using perftools.
- However, such measurements must be made in a controlled environment where ICMP and TCP are treated the same. (I say so because some results e.g., in East Asia and South Asia clearly show that ICMP performs much worse than TCP.)
- We would also need to cater for cross traffic and queuing delays. Given how small the differences are, one may argue that the variations in measurements are due to cross traffic. Perhaps we should start with controlled tests and then see if real world measurements reflect similar behavior.
- We need to setup a test environment. We can either setup a bare-metal box or use a VM.
 - I will see if I can arrange for a bare-metal box.

Discussion item (7/5/2018)

Sagib sent an email to the team:

In early years of PingER, the framework was designed to check the latency and other Internet performance metrics between CERN and SLAC to facilitate the data transfer between the two sites.

"I am thinking, is there any possibility to use PingER to monitor the health of the Bitcoin blockchain network? Since the latency is critical in Bitcoin blockchain network as all the incentives depend on the propagation of transactions and mined blocks. Thus, I am only interested in measuring the latency to check its effect on the propagation of the transactions and mined block among different mining pools. I think if we can do such thing on a historical basis as PingER already does for the Internet, it will increase the worth of the framework and its usability.

Maybe a few test experiments can guide us to a good research paper. I am not sure about the feasibility idea, therefore, need your kind feedback"

Umar responded:

"This is an interesting idea. I would like to think about it a bit more though before I respond at length.

From what I gather, nodes in the network may appear and disappear without notice. Therefore, it is safe to assume that the network state is changing at all times. I wonder, what is it that we would be measuring, for it to be meaningful. Would it be the latency between full nodes? Would it be the latency from a PingER monitoring node to the full nodes? Would the monitoring nodes be representative of typical clients? Is latency the metric to measure? What are all the projects that measure latency or other metrics? (The bitcoin nodes project is interesting, which shows the size of the network. Similarly, the project that measures average-transaction-completion time is relevant. As you pointed out, the bitcoin stats about data exchange are relevant too.) Thank you for sharing the URLs. I will think about it a bit more and get back to you."

 More and more I am convinced that we could identify an interesting and relevant project taking advantage of our PingER experience and involving Blockchain technology. I also think that it may be possible for us to get funding/grant money for such a project which might clearly draw the attention of Blockchain entrepreneurs, conferences, and publications. It might also allow us to attract the collaboration of other institutions and/or universities that might otherwise have not been interested in the basic PingER goals and technology.

Though the transactional latency is important especially for achieving consensus, most of the latency is computational that is much greater than the communications latency. Possibly PingER RTT could be included in a measure of BlockChain health and status. Bebo sent a reference (https://mastanbtc.github.io/blockchainnotes/consensustypes/) pointing out milliseconds may make a difference to miners to get rewards which is important for BlockChain cash

Saqib sent email of an analysis of the impact of various RTTs, see https://ethereum.stackexchange.com/questions/18201/does-network-latency-significantly-affect-mining-rewards.

A possible problem is finding the IP addresses of the bitcoin miners. Bebo dug up a URL showing how it can be done, it is at https://bitcoin.stackexchange.com/questions/66260/finding-ip-addresses-of-all-bitcoin-miners.

Bebo's impression is that Saqib will lead in putting the ideas in his paper into practice. Saqib will need some students. Saqib's boss is going to the NY City meeting.

GZHU China - Saqib (moved here 7/2/2018)

Saqib submitted the Camera ready paper on "A Blockchain-based Decentralized Data Storage and Access Framework for PingER" and it has been accepted in Trustcom2018.

Two previously accepted papers are now online on the following links.

- The paper titled "Detecting Anomalies from End-to-end Internet Performance Measurements (PingER) using Cluster-Based Local Outlier Factor" is online on IEEE portal. https://ieeexplore.ieee.org/document/8367380/. This paper is not available in SLAC repository. Les will follow up.
- The paper titled "Internet Performance Analysis of South Asian Countries using End-to-End Internet Performance Measurements" is online on IEEE portal. https://ieeexplore.ieee.org/document/8367431/. This paper is available in SLAC repository (http://www.slac.stanford.edu/pubs/slacpubs/17000/slac-pub-17205.pdf). However, without doi no and other necessary details. Les will follow up.

NUST (moved here 6/29/2018)

There is an upcoming grant call for projects between Pakistan and the US. Topics may be focused on cybersecurity, health, and education. It has not been announced yet. Wajahat will get the details and share them with the team as soon as they are available. It is interesting since getting a US partner appears to be a roadblock for many potential Pakistani responders. However, the topics may not be very related to PingER. NUST is looking at applying to set up a cyber lab. Getting the funding will be in competition with other Pakistani Universities. For cyber the main things we could think of from PingER were: quantifying what fraction of hosts block pings, punching holes in firewalls to allow pings, how to misuse ping (e.g. ping-of-death, or using anomalous ping packets to deduce the OS etc. flood pings for DOS), the host can respond to ping but applications do not work. Fear of misuse of pings can result in the system administrator, network administrator or cybersecurity blocking pings. A possibility might be a study of what fraction of say working www/dns etc. apps (i.e. checking if a host responds to the relevant port) do not respond to pings. This could be by application, by country or by region etc. Also how to protect a remote pinger traceroute or server from being used in DOS attacks. As of 3/27/2018 there is no call so far. There was one last year, so Wajahat is expecting one. Emailed Wajahar 6/3/2018 asking for update. He responded "There is no call yet. There was one last year. May be change in the US-Pak policy. Just a guess."

UUM (moved here 6/29/2018)

Adib, Bebo, Les met with Southampton Web observatory person. There seemed to be enthusiasm. Adib was going to send some materials to Southampton. The person at Southampton gave us some links. Adib is in the early stages of exploring what web observatory data to link with such as business context indicators, social media and government sites. There was no update 3/29/2018, or 5/3/2018.

GZHU (moved here 3/8/2018)

Saqib submitted a project in CERNET to monitor the performance of IPv6 network using PingERv6. He received the news that the project is accepted with 100K RMB. Now he has 2 accepted projects regarding PingER and total amount he has is near about 40K USD. Further, in his lab, three U1 servers have already arrived through another grant for research purpose. We can also use them for our PingER project.

Therefore, the CERNET has given Saqib a IPv6 based CentOS 6.8 machine in cloud. Now he is trying to deploy the PingER server on the machine. Let's see how it will work on IPv6 based network. This is a 2-year project.

Saqib has made contact with John Pickard author of "Quality of IPv6 Enablement of Universities: An International Study" who has provided a list of about 125 Universities in about 60 countries hosting IPv6 sites. However many are proxies. Les has suggested using perfSONAR (there are about 1000 and they all have lat longs in the perfSONAR database. Saqib is gathering the list, then we will see how many have IPv6 addresses.

The paper title: "Missing Values Imputation in PingER Internet End-to-end Performance Measurements using k-nearest neighbors (k NN)" was not accepted in IMC 2017. He is updating the paper according to the reviewer's comments. Hopefully, Saqib will submit it at some other venue. Not yet decided on the submission venue. Need some suggestions. Updated but not decided where to submit. Update 12/4/2017?

Currently, no data is available on PingER on Android due to unavailability of the live IP address. No update 4/19/2017, 7/6/2017. Email sent to Sara Masood. No update 9/24/2017. Any update 10/24/2017. No progress 1/18/2018.

GZHU (moved here 1/15/2018)

PingER has valuable historical data for the last 20 years. Many analysis and case studies have been carried using this data. A lot of information is available on the website. Saqib's idea is to publish the brief summary all these analysis through a survey paper covering the history and utilization of PingER data starting from 1998 to 2017. Saqib started on it, Les is providing assistance. Need your feedback on the idea of Measuring the Digital Development of the Countries using PingER data. Is there something you want me to review some, e.g. some draft document on Measuring the Digital Development of the Countries using PingER data, or are you asking if it is a good idea to review and create such a document. If the latter I think this is a fascinating subject. Part of the challenge is the chicken and egg problems: i.e. is it network performance influencing advancement of the country, or is it the reverse that advanced countries can afford good networks. My belief is it goes both ways. Also one needs to extend the analysis beyond just Africa else it's kind of a repeat of Pinging Africa, R. Les Cottrell, IEEE Spectrum February 2013. Also see A Simple Tool for Measuring Digital Development, by R. Les Cottrell, IEEE Spectrum February 2013. This is derived from SLAC-PUB-15333.

UUM (moved here 10/24/2017)

"BIND: An Indexing Strategy for Big Data Processing" that uses PingER data. Submitted and accepted by the 2017 IEEE Region 10 Conference (TENCON) that takes place in November. In Penang Malaysia

GZHU

The paper title: "Detecting Anomalies from End-to-end Internet Performance Measurements (PingER) using Cluster Based Local Outlier Factor" is submitted in ISPA 2017 (http://trust.gzhu.edu.cn/conference/ISPA2017/). It has been accepted as of 9/17/2017.

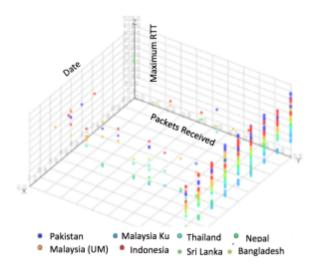
The thesis of Aqsa Hameed title "Applying Data Mining and Visualization Techniques on Pinger Data" is published in ODBMs.org and is accessible through http://www.odbms.org/2017/07/applying-data-mining-and-visualization-techniques-on-pinger-data/

SEECS (moved here 9/19/2017.)

- Aqsa who was working with Saqib submitted "Applying Big Data Warehousing and Visualization Techniques on pingER Data", Aqsa Hameed, Dr. Saqib Ali, Dr. Les Cottrell and Bebo White, to BDSEA 2016.
- I see it is available from ACM online on the following link: http://dl.acm.org/citation.cfm?doid=3006299.3006337 for \$15.
- This might be useful to Wajahat's student.

Amity (moved here 9/16/2017)

Preparing a paper on the impact of the cyclone Verdha that hit the Indian coast along with many countries like Thailand, Sri Lanka, Malaysia, Maldives on December 6th. They use K-Means clustering (see https://en.wikipedia.org/wiki/K-means_clustering) to identify anomalies in packets received (inverse of loss) and maximum RTT. Note that for December 7th the reduction in packets received.



Amity (moved here 5/18/2017)

From: Aayush Jain <aayush.2896@gmail.com>

Sent: 24 March 2017 12:31

To: A. Sai Sabitha; harysinha@gmail.com

Subject: PingER Android Team

Abstract for PingER on Android

Progress Made So Far

So far Shivnarayan Rajappa and Rohan Sampson's team have succeeded in making a bare-bones Android Application that can ping beacons, parse data, and generate a text file in a format specified by SLAC ready for uploading. The proposed model involved the application pulling the beacon list from SLAC's servers for pinging. However, the present application has a small percentage of the beacon list hard-coded into the application. As of now, the link between the application and proxy server has not been established.

Future Plans

The new team members are:

- 1. Rohit Raj
- 2. Shagun Seth
- 3. Savy Gupta
- 4. Aayush Jain
- 5. Tanuj Saraf

Owing to the advancements in Android technologies during the time of development of the project, our team believes that we can create a more capable and robust application for this project. This involves rewriting the entire application from scratch.

We also propose to create a proxy server that can act as an intermediary between the Android application and SLAC's servers. The proxy server would thus allow handling multiple hosts for greater data collection.

Approach

Our team plans to start off by completing the work on the Android app within 20 days. We will recreate the entire app, with an improved workflow for greater stability. The app will parse the beacon list from SLAC's servers and save as an XML on the device. The data generated after every ping will be appended to a file after cleaning it up with RegEx matches. We first plan to test the app with only a few members of the ping list (which will later be expanded to auto-update in its entirety).

Once we accomplish our work with the app, we will move on to the task of establishing a proxy server. Our entire team will focus on the components of networking, host management, host authentication, file synchronization, and security.

By the end of the project, the server will be able to handle multiple hosts which would all forward it data, and it would in turn reorganise it again for SLAC's servers to pull.

Amity (moved here 4/13/2017)

• The paper on Implementation of PingER on Android has been accepted by IEEE Section. The paper to be online will take 5 months.

- Students are very interested in working with different projects. They have divided the students into three batches (each batch has min of 4 students). The projects currently they are working are:
 - o android,
 - o data analysis(vardha cyclone)
 - o and bigdata

Amity (moved here 3/12/2017)

The students successfully presented the paper on the PingER implementation on Android.at the confluence 2017 conference.. The paper is submitted to IFFE section

Tropical cyclone Vardah hit Chennai in India on the Dec 13th. It impacted the Internet, in particular one of Airtel's undersea cables. Les sent email to A. Sai Sabitha to see if PingER from Amity could see any effect.

- During the next 6 months their research will study the impact Vardha cyclone that hit the Indian coast(South India/Chennai) and a few other neighboring countries in December 2016 as seen bu PingER.
 - The idea is to study and analyze the PingER data during the corresponding time frame and deduce significant trends and patterns from the data using
 - 1. Clustering techniques
 - 2. Time series
 - 3. Correlation and Regression concepts

Amity - Java approach (A. Sai Sabitha and Shivnarayan Rajappa)

- 1. They are using the native java tools, they are not running the pinger2.pl http://pinger2.pl script on android since the native java tools have the following advantages
 - a. easier for user,
 - b. no need for prior installation of any software, e.g. load perl interpreter which may require missing skills, especially for a non technical user
 - c. doesn't need a rooted phone
 - d. only the apk needs to be installed to run
- 2. They have fixed the final sequence number change by using regex, and pushed these changes to github repository.
- 3. They have installed apache tomcat in the server and plan to use a java file on the server which would connect to the phones that send the request. This java file will then take the input stream received from the phone and write the output stream to a file that would be stored on the server. We are facing some problems regarding a blocked port that is not allowing the phone to connect to the server we are currently working on resolving the issue.
- 4. SLAC can then regularly pull these files which would be stored based on the month they are received.
- 5. The Android students have started writing a paper on " implementation of pinger on android " .
- Next steps
 - a. Extend the target list by getting the Beacon list from SLAC. It is at http://www-iepm.slac.stanford.edu/pinger/pinger.xml on a regular basis and updating the <BeaconList> section at their site. This was part of pinger2.pl.
 - b. Also they will need a utility to clean out old recorded data (say older than 3 months), since it will be gathered from SLAC (via the proxy) and eventually they may run out memory on the Android.

Discussion

To a large extent it depends on how we plan to use this.

- If the phones are just MAs in a fixed location then simply porting pinger2.pl is easier and probably sufficient.
- If this is intended to grow into a mobile application for general use then it needs to be the Java implementation.

A next step is to get the data from the phone MA to the archive at SLAC. The current method ping_data.pl requires a public IP address for the phone which may not exist if its is mobile. Getting the MA to put the data to the archive may raise some security issue for the archiver.

Need your feedback on the idea of Measuring the Digital Development of the Countries using PingER data

64 bytes from 103.18.2.152: icmp_seq=3 ttl=48 time=265 ms 64 bytes from 103.18.2.152: icmp_seq=4 ttl=48 time=265 ms

Two days ago we started being unable to gather data from pinger.fsktm.um.edu.my (103.18.2.152). When one tries ping it fails,
ping pinger.fsktm.um.edu.my
ping: unknown host pinger.fsktm.um.edu.my

Exit 2

However pinging the IP address works:

117cottrell@rhel6-64i:~\$ping 103.18.2.152 from http://202.28.194.4/toolkit/gui/reverse_traceroute.cgi?
target=pinger.fsktm.um.edu.my&function=traceroute

PING 103.18.2.152 (103.18.2.152) 56(84) bytes of data.

64 bytes from 103.18.2.152: icmp_seq=1 ttl=48 time=265 ms

64 bytes from 103.18.2.152: icmp_seq=2 ttl=48 time=266 ms

```
^C
```

```
--- 103.18.2.152 ping statistics ---
4 packets transmitted, 4 received, 0% packet loss, time 3277ms
```

I thought it might be our DNS resolution, however I also cannot see it from Thailand, i.e. from http://202.28.194.4/toolkit/gui/reverse_traceroute.cgi?target=pinger.fsktm.um.edu.my&function=traceroute It gives

Can't find IPv4 address for host name pinger.fsktm.um.edu.my. Probably an unknown host.

I get the same result from a host in Pakistan http://comsatsswl.seecs.edu.pk:8080/cgi-bin/traceroute.pl?target=pinger.fsktm.um.edu.my&function=traceroute