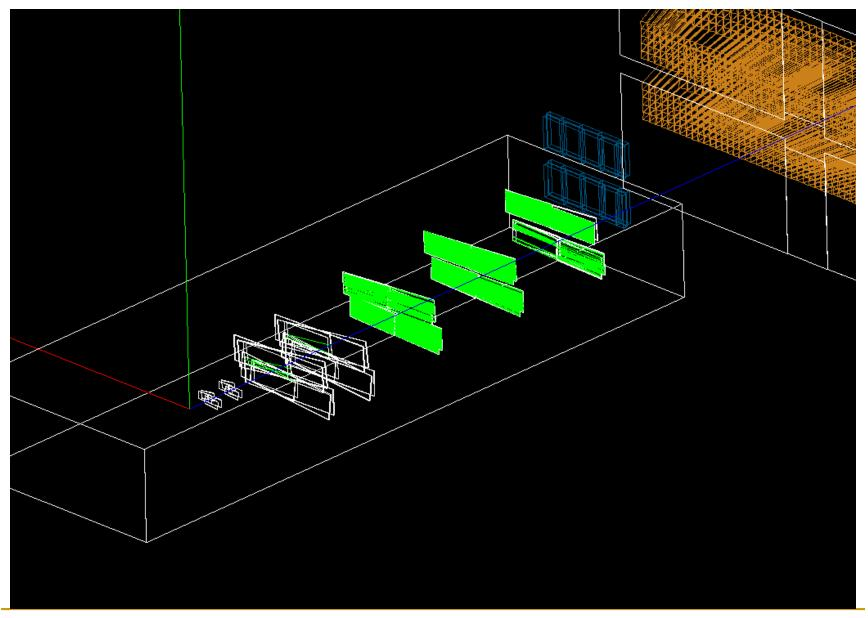
SVT Hits

Norman Graf (SLAC) Software Meeting January 6, 2021

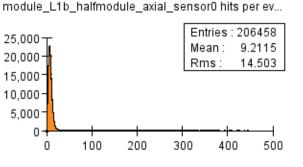
SVT "Monster" Event



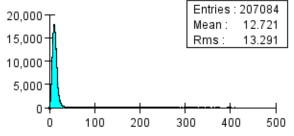
SVT Hits

- A number of events and runs from 2019 have large numbers of SVT hits.
 - Some appear to be pathological whereas others appear to be simply increased occupancy.
- Fitting the APV25 waveforms for these hits consumes large amounts of CPU time.
- Handling such large numbers of hits also drastically slows the track-finding pattern recognition.
- Need a strategy / strategies to handle these runs/events.

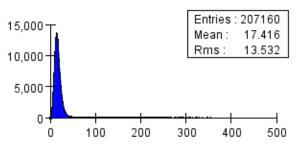
hps_010022 Hits per event by sensor



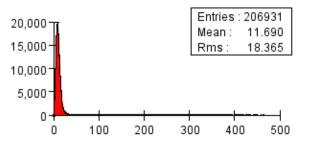
module_L1b_halfmodule_stereo_sensor0 hits per e...



module_L1t_halfmodule_axial_sensor0 hits per event



module_L1t_halfmodule_stereo_sensor0 hits per e...

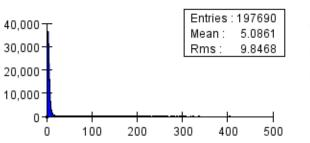


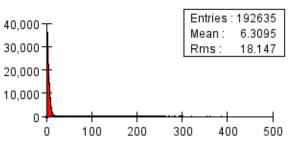
module L2t halfmodule axial sensor0 hits per event

Entries : 193746 50,000 -Mean: 5.0649 40,000 Rms: 16.315 30,000 20,000 10.000-0-200 100 300 400 500 0

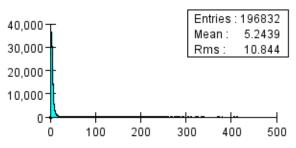
module_L2b_halfmodule_axial_sensor0 hits per ev...

module_L2t_halfmodule_stereo_sensor0 hits per e...

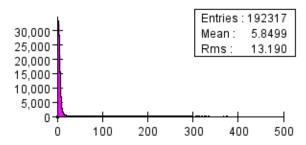




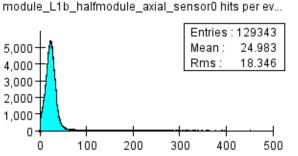
module_L2b_halfmodule_stereo_sensor0 hits per e...



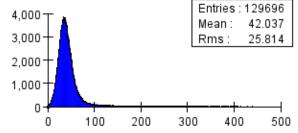
module_L3b_halfmodule_axial_sensor0 hits per ev...



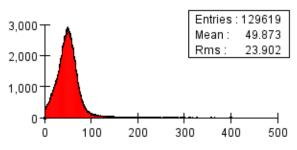
hps_010515 Hits per event by sensor



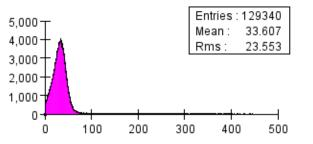
module_L1b_halfmodule_stereo_sensor0 hits per e...



module_L1t_halfmodule_axial_sensor0 hits per event

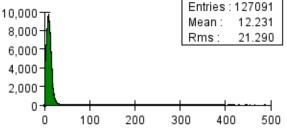


module_L1t_halfmodule_stereo_sensor0 hits per e...

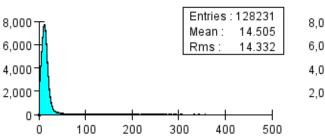


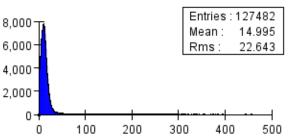
module L2t halfmodule axial sensor0 hits per event

module_L2b_halfmodule_axial_sensor0 hits per ev...

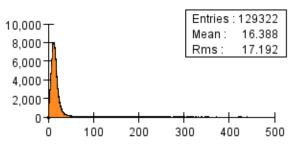


module_L2t_halfmodule_stereo_sensor0 hits per e...

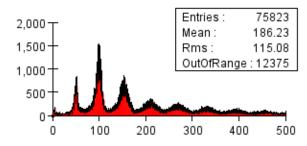




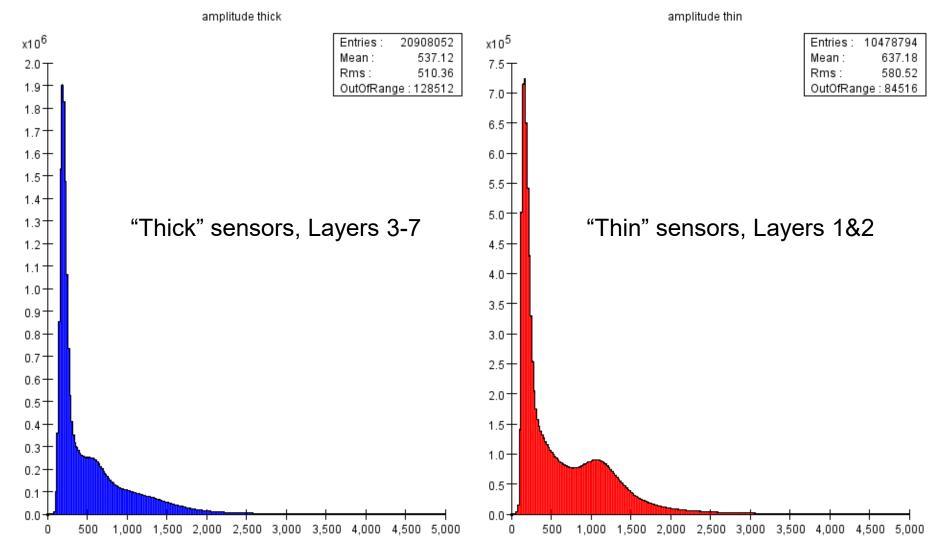
module_L2b_halfmodule_stereo_sensor0 hits per e...



module_L3b_halfmodule_axial_sensor0 hits per ev...



Raw Hit Amplitudes



APV25 Waveform Fitting

- Fitting the APV25 waveforms is CPU-intensive.
- Seek methods to skip fitting for obviously "bad" or inconsequential hits.
- Non-fit analysis of the six samples

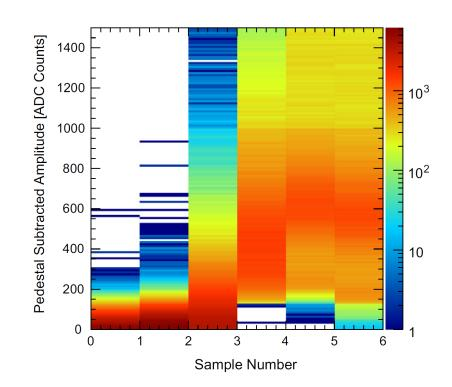


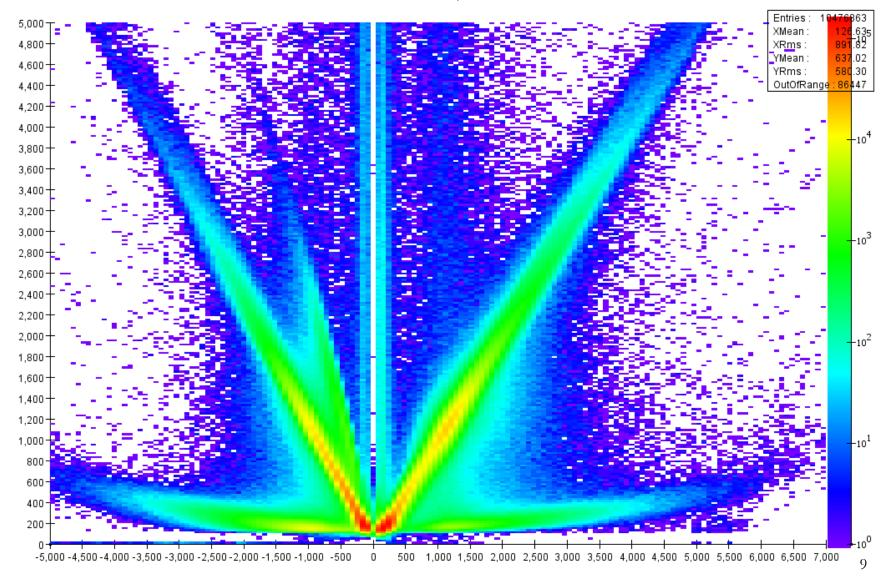
Fig. 11. Accumulation of six pedestal-subtracted samples from individual SVT channels associated with hits on tracks.

APV25 Waveform Analysis

- Attempt to selectively remove low-amplitude hits BEFORE fitting the APV25 waveforms.
- Hits with a small difference between maximum and minimum sample cannot have a large amplitude
 - deltaADC = max(6 samples) min(6 samples)
- Signal pulse should increase with time
 sign = i_min < i_max ? 1 : -1
- Use these two simple variables to analyze hits

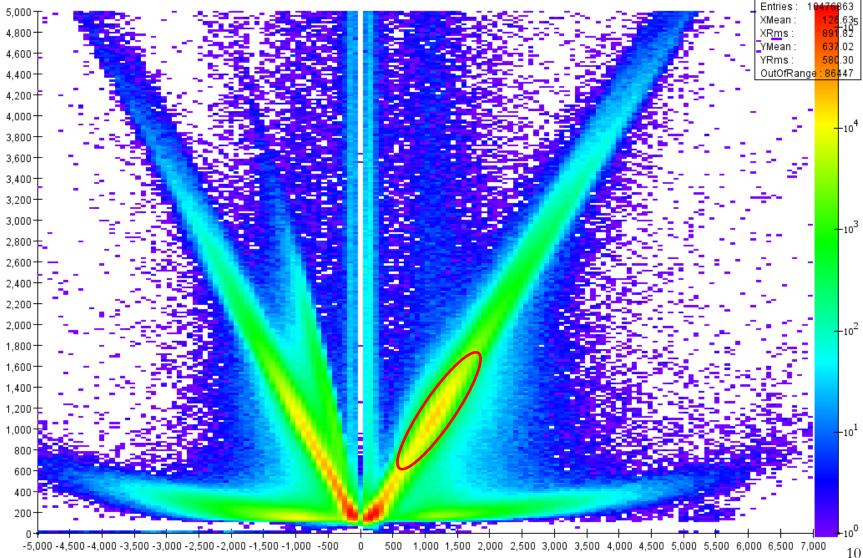
deltaADC vs Fit Amplitude Thin

deltaADC vs amplitude thin



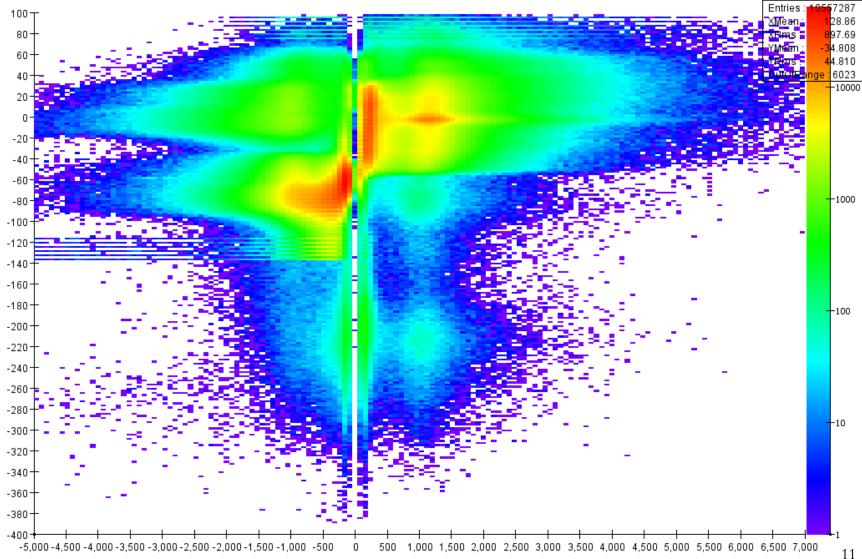
deltaADC vs Fit Amplitude Thin

deltaADC vs amplitude thin



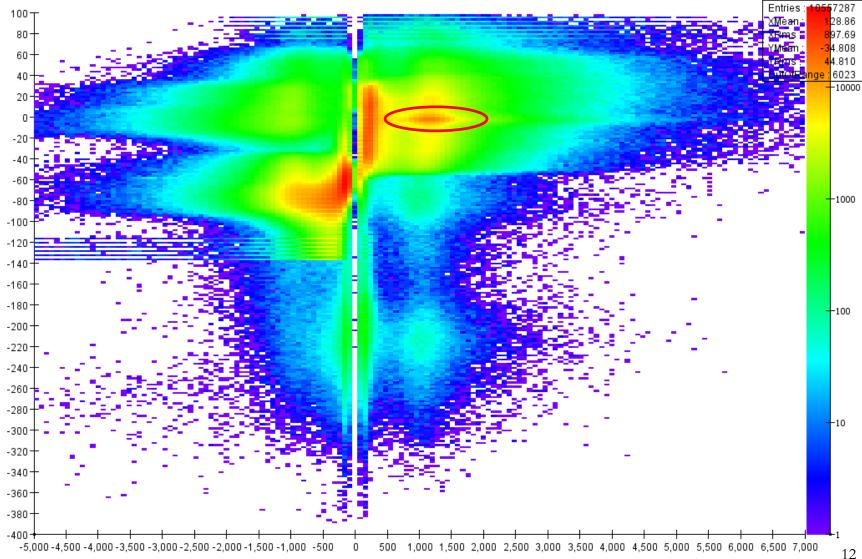
deltaADC vs Fit t0 Thin

deltaADC vs time thin



deltaADC vs Fit t0 Thin

deltaADC vs time thin

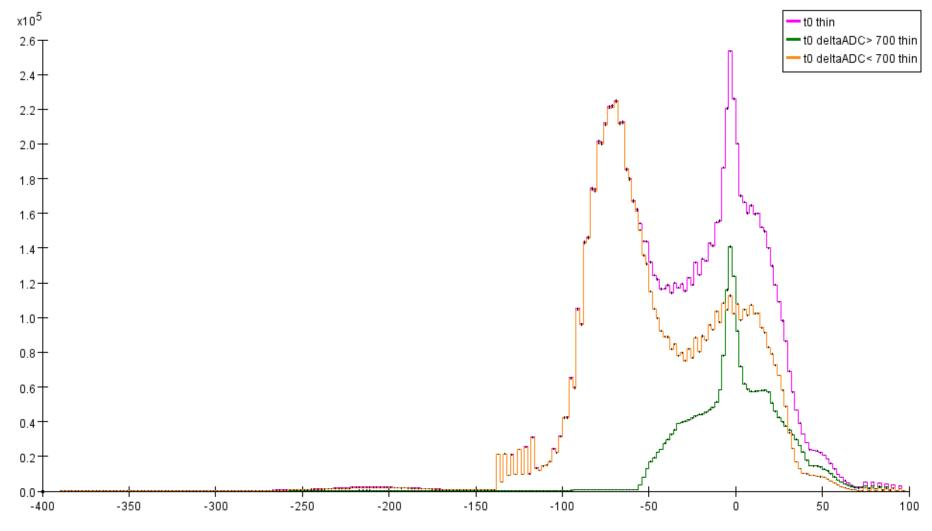


deltaADC

A cut at deltaADC<700 appears to select good events in both amplitude and time while rejecting a large fraction of the background.

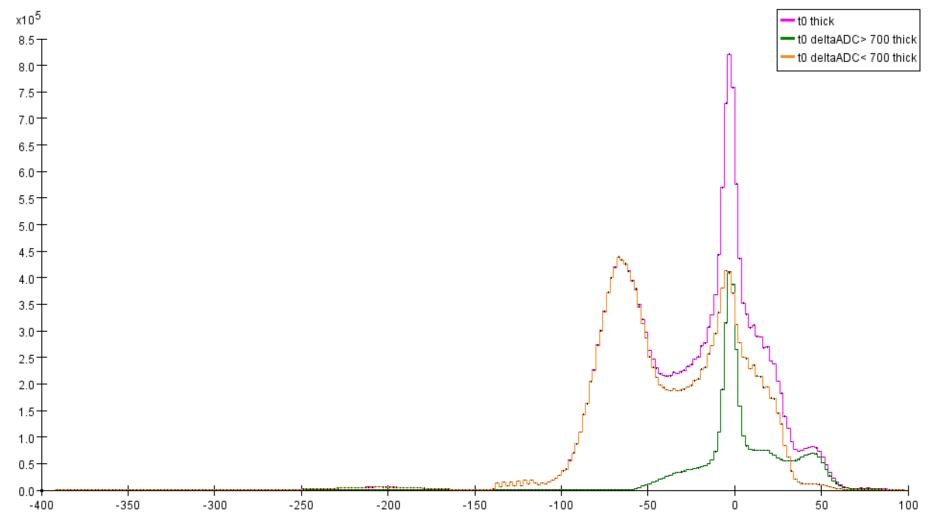
Fit t0 Thin Before/After deltaADC cut

aida4844979569604256266.aida - SVTRawTrackerHits



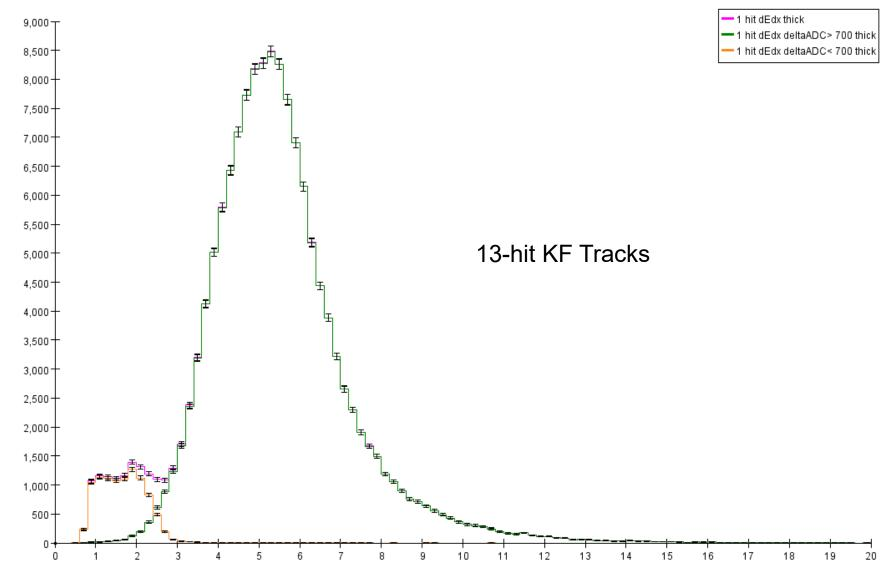
Fit t0 Thick Before/After deltaADC cut

aida4844979569604256266.aida - SVTRawTrackerHits



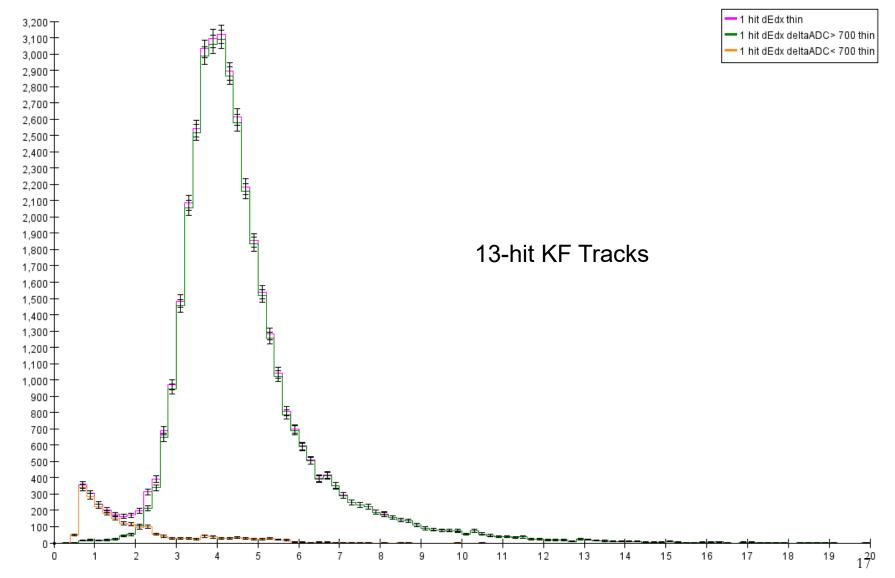
Amplitude Thick with deltaADC cut

aida4844979569604256266.aida - FinalStateParticles_KF - 13 hit tracks



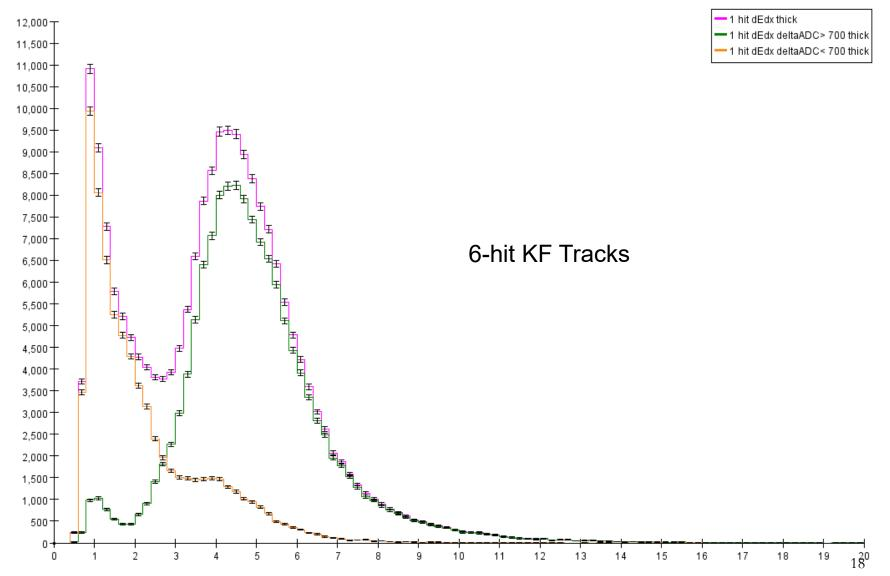
Amplitude Thin with deltaADC cut

aida4844979569604256266.aida - FinalStateParticles_KF - 13 hit tracks



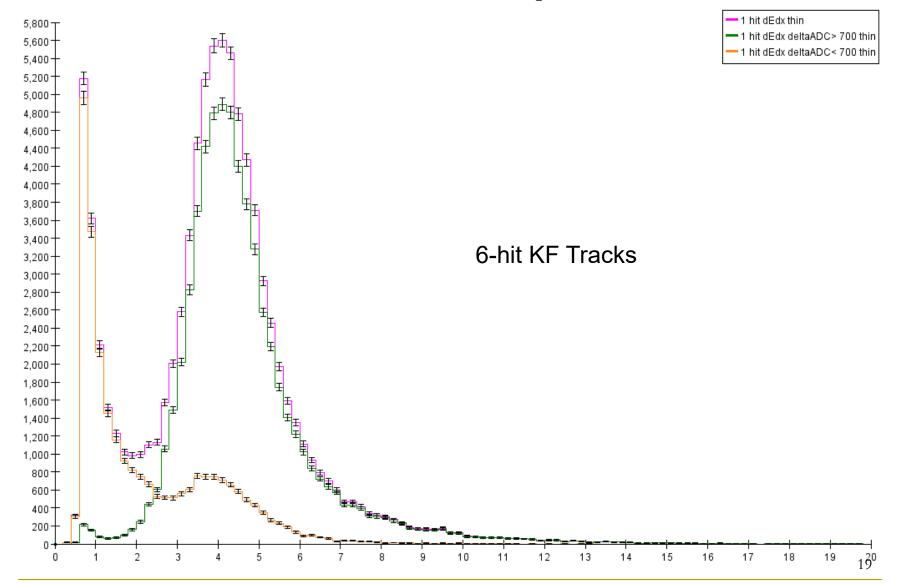
Amplitude Thick with deltaADC cut

aida4844979569604256266.aida - FinalStateParticles_KF - 6 hit tracks



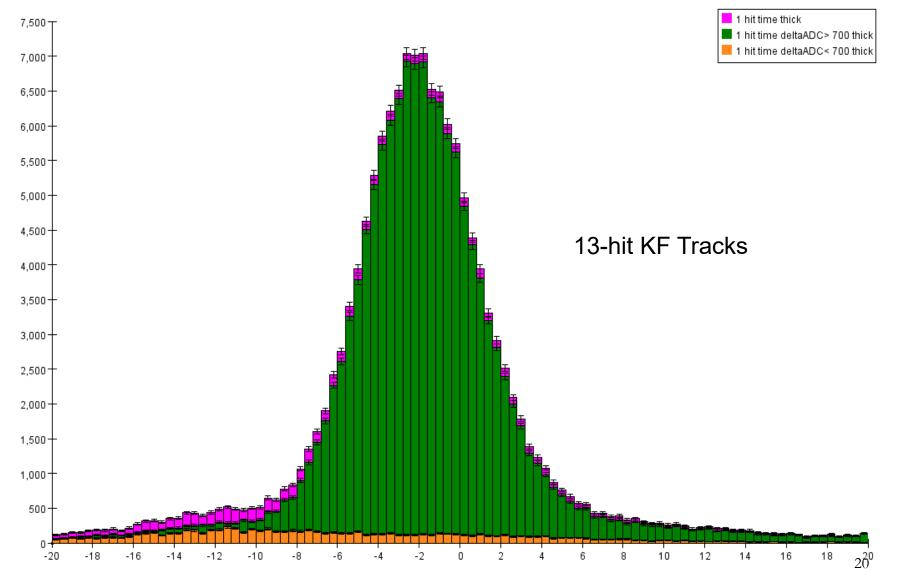
Amplitude Thin with deltaADC cut

aida4844979569604256266.aida - FinalStateParticles_KF - 6 hit tracks



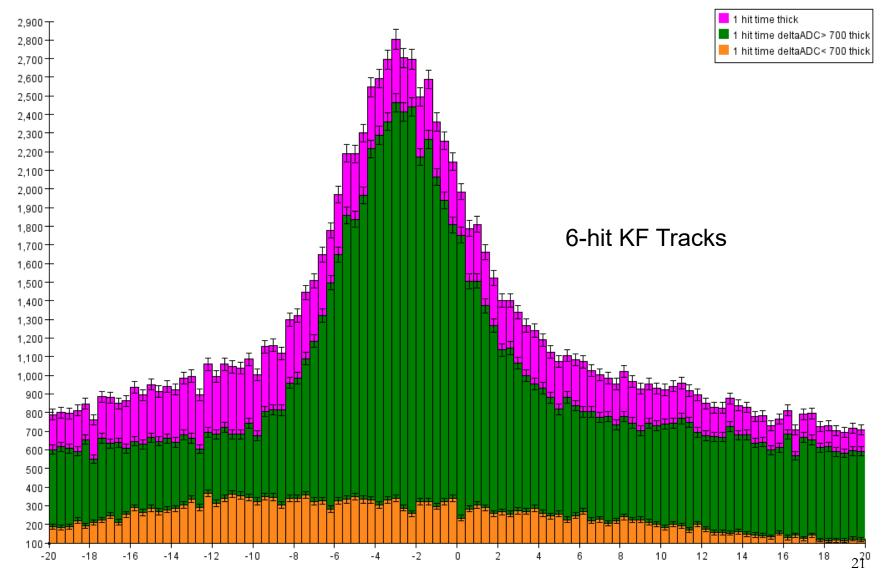
t0 Thick with deltaADC cut

aida4844979569604256266.aida - FinalStateParticles_KF - 13 hit tracks



t0 Thick with deltaADC cut

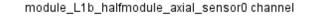
aida4844979569604256266.aida - FinalStateParticles_KF - 6 hit tracks

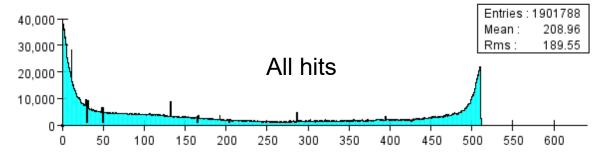


Phase Space considerations

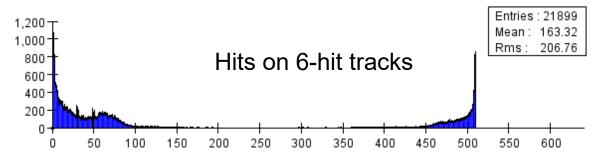
- Large areas of our tracking sensors are never illuminated by tracks, especially in the early layers.
- Not fitting the waveforms for channels in these areas would speed up the reconstruction.

Layer 1 Bottom Hit Channel

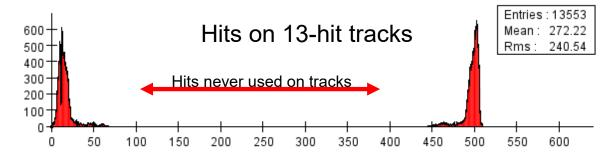




module_L1b_halfmodule_axial_sensor0 channel



module_L1b_halfmodule_axial_sensor0 channel



Status

- A simple cut based on the six SVT APV25 ADC samples appears to be able to discriminate between "good" hits useful for tracking and "noise" hits.
- Plan to incorporate this into our hit-processing and only fit the wave-forms for hits which pass the deltaADC * sign cut.
- Large regions of the sensors cover "dead" zones for our physics events. Ignoring these channels should lead to a further speedup in our reconstruction. Need input from SVT & analysis group to define good/bad fiducial regions. 24