The Heavy Photon Search Experiment at Jefferson Lab

Sho Uemura

SLAC

on behalf of the HPS Collaboration







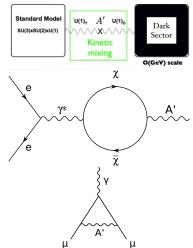
Sho Uemura

Heavy Photon Search

March 8, 2016 1/26

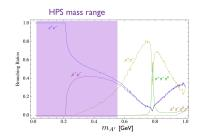
Dark forces and the heavy photon

- "Dark sector" emerging as a picture of dark matter that allows for self-scattering, collisional excitation, annihilation
 - Standard Model forces don't couple to the dark sector, dark forces don't couple to Standard Model matter
 - "Portals" create weak effective couplings between the sectors
- Vector portal: dark mediator is a massive U(1) boson (heavy photon)
 - ► Kinetic mixing with the photon → weak coupling to electric charge
- A different motivation: muon *g*-2 anomaly



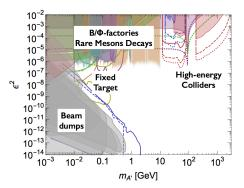
Parameter space

- Two relevant parameters: mass $m_{{\rm A}'}$, relative coupling strength $\epsilon^2=\alpha'/\alpha$
- Let's assume $A' \rightarrow$ dark is kinematically forbidden, and $A' \rightarrow e^+e^-$ is allowed
 - If A' → dark is allowed, decays compete: generically, coupling to DM α_D is much larger than coupling to SM
- *ϵ*² controls both production from, and decay to, SM (the harder it is
 to make an A', the longer the lifetime)
- Branching fractions depend on m_{A'}



Past and current searches

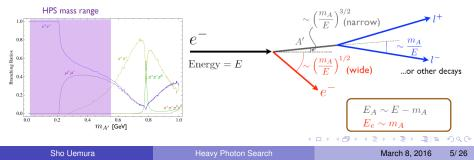
- Production: anything that makes virtual photons (bremsstrahlung, Drell-Yan, e⁺e⁻ colliders, meson decays)
- Searches: thick fixed targets (beam dumps), thin fixed targets, colliders, meson factories
- Signatures: mass bumps, displaced vertices, missing energy



∃ ► < ∃</p>

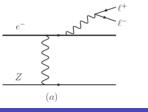
Producing heavy photons

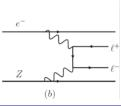
- Similar to bremsstrahlung: e^- on high-Z fixed target
- *A*' carries most of incident *e*⁻ energy
- Pairs from A' decay are produced along beam with small opening angle
- Decay length depends on coupling, can be measurable
- Measure momentum and direction of decay products to get the invariant mass
- The recoil electron can improve the measurement precision, if detected

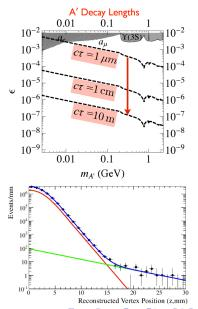


HPS search channels

- Bump hunt: look for a peak in pair invariant mass
 - A' decays compete with QED tridents; mass resolution is key
- Vertexing: look for pairs originating downstream of the target (zero-background, cut and count)
 - Requires a tracker close to the target for ~mm vertex resolution
- Main background for both searches is QED tridents

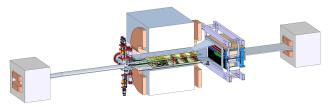




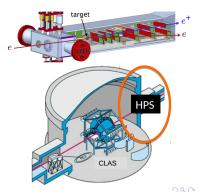


Sho Uemura

The HPS detector

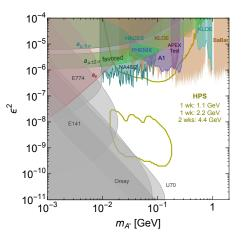


- Chicane downstream of CLAS detector in JLab Hall B
- 50-450 nA electron beam at 1.1-6.6 GeV
- Thin (4 or 8 μ m) tungsten target
- Silicon microstrip tracker in dipole magnet for measurement
- PbWO₄ calorimeter for trigger



HPS reach

- HPS probes a large unexplored region of the parameter space
- Mass range is limited on the left by detector acceptance, on the right by production cross-section
- Bump hunt reach is limited on the bottom by statistics (S/\sqrt{B}) in a mass window)
- Vertexing reach is limited on the upper right by the resolvable decay length (tails of the trident vertex distribution)

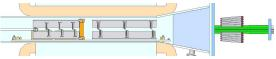


A B F A B F

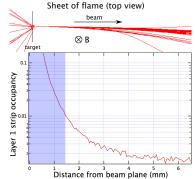
Requirements

- big boosts, small opening angles (15 mrad): far forward
- vertexing -> close in (10 cm)
- degraded beam goes through detector: elastic scatters, hard brems
 - avoid backgrounds: space, time, trigger
- multiple scattering dominates: minimize mass

Killing backgrounds ... in space



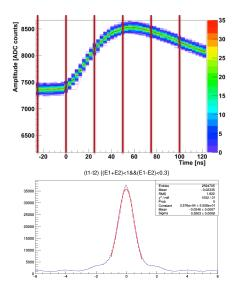
- Main detector background is electrons scattered in the target and bent by the tracking field: "sheet of flame"
- Vacuum transport for primary+scattered beam through entire detector
- All detectors split ± 15 mrad above and below beam plane
 - Active region of tracker layer 1 is 1.5 mm from beam (inactive silicon extends to 0.5 mm from beam)



b 4 Te

Killing backgrounds ... in time

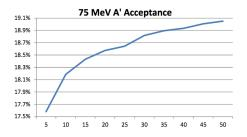
- CEBAF at JLab: continuous beam (499 MHz rep rate and 100% duty cycle)
- Use time resolution to reject out-of-time hits
 - Tracker readout: APV25 (CMS) with 24 ns sampling period ($\sigma_t \approx 2 \text{ ns}$)
 - ECal readout: FADC250 (JLab) with 4 ns sampling period ($\sigma_t \approx 400$ ps, can resolve beam bunches)



크 에 비 크 어

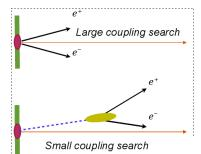
Killing backgrounds ... with trigger

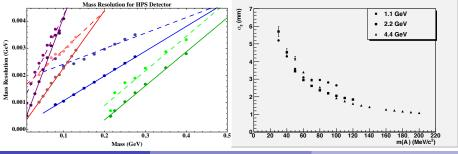
- Trigger requires two clusters in time coincidence, *E_{sum} < E_{beam}*, opposite sides of the beam axis
 - Elastic-scattered electrons: $E \approx E_{beam}$, bent to the electron side
 - Pairs: E_{sum} < E_{beam}, split top-bottom and left-right
- Trigger can be highly selective: captures essentially all A' events where the e⁺e⁻ pair hits the ECal, with trigger rate on backgrounds of 5-20 kHz



Measurement

- Track momentum: limited by MS in silicon
- Opening angle: limited by layer 1 σ_y and vertex σ_z
- Bump-hunt: vertex is fixed at z = 0
- Vertexing: vertex Z is limited by MS in layer 1



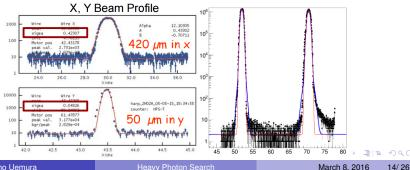


Sho Uemura

March 8, 2016 13/26

Beamline

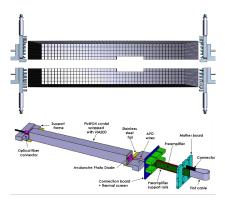
- Asymmetric "pancake" beamspot
 - Narrow σ_v : stronger beamspot constraint for vertexing
 - Wide σ_x : spread out the beam to limit target heating
- Beam tails at 10⁻⁶ level
- Special precautions to protect the SVT
 - Orbit locks for beam stability
 - Protection collimator in front of SVT
 - Halo counter FSD to trip beam if it scrapes the collimator
 - Scan wires mounted directly on the SVT

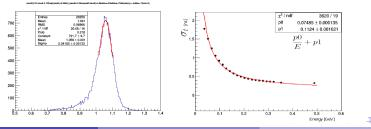


Sho Uemura

ECal

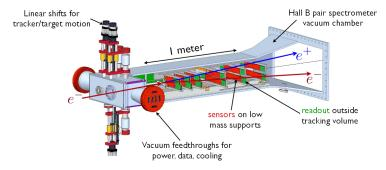
- PbWO₄ crystals with APD readout, based on CLAS Inner Calorimeter
- 250 MHz digitization and pulse fitting, great time resolution
- Energy resolution can improve on SVT momentum resolution, but limited by edge effects





-

The HPS SVT



- The silicon vertex tracker (SVT) provides the basic HPS measurements: charge, momentum and vertex
- Dipole B-field (0.5 T at 2.2 GeV) from target to end of tracker
- Six layers: pairs of silicon microstrip sensors in small-angle stereo
 - Layers 1–3 (single-ended) are mounted on hinges and can move away from the beam
 - Layers 4–6 (double-ended) are fixed at 15 mrad

Design performance and resolutions

- Hit resolutions: $\sigma_x < 125 \mu m$, $\sigma_y < 10 \mu m$
 - Small-angle stereo trades off σ_x for hit confusion
- Single-hit efficiency better than 99%, track efficiency better than 95%
- Momentum resolution $\sigma_p/p \approx 6.5\%$ with 1.05 GeV beam (scales as 1/*B*)
- All resolutions (momentum, mass, vertex) dominated by multiple scattering

	Layer I	Layer 2	Layer 3	Layer 4	Layer 5	Layer 6
z position, from target (cm)	10	20	30	50	70	90
Stereo Angle (mrad)	100	100	100	50	50	50
Bend Plane Resolution (µm)	≈ 60	≈ 60	≈ 60	≈ 120	≈ 120	≈ 120
Non-bend Resolution (µm)	≈ 6	≈ 6	≈ 6	≈ 6	≈ 6	≈ 6
# Bend Plane Sensors	2	2	2	4	4	4
# Stereo Sensors	2	2	2	4	4	4
Dead Zone (mm)	±1.5	±3.0	±4.5	±7.5	±10.5	±13.5
Power Consumption (W)	7	7	7	14	14	14
	Vertexing			Pattern Recognition		

Sho Uemura

ELE NOR

SVT design constraints

- Thin (< $1\%X_0$ per layer): minimize multiple scattering
- Fast (σ_t ≈ 2 ns): cut backgrounds (4 MHz/mm²) with hit time measurement
- Cold: silicon at -10°C to mitigate radiation damage
- Mobile: fine adjustment of distance from beam
- In vacuum: avoid beam-gas backgrounds
- Near target, near beam (10 cm downstream of target, 0.5 mm from beam): maximize vertex resolution and acceptance
- Compact: fits in existing magnet (16" W \times 7" H)



Mechanical design

- Sensors from D0 run IIb
- Support structure is thinner than the silicon; total average thickness 0.7*X*₀ per module
- Spring pivot pulls the silicon flat, module structure cools silicon from both ends
- "U-channels" support and cool modules in sets of 3
- Aligned to 100 μm, surveyed to 50 μm







물 제 제 물 제 드림님

SVT data acquisition

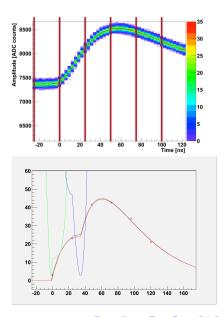
- APV25-based hybrid readout board: triggered 40 MHz analog readout
- Frontend boards: control and trigger, low voltage distribution, ADC
- Flange boards: vacuum penetration and copper-to-fiber transceivers
- RCE DAQ: data reduction, event building, integration with JLab DAQ
- Trigger rate up to 50 kHz, data rate to tape up to 100 MB/s




글 🖌 🖌 글 ト 🖉 글 🖂


Hit time reconstruction

- Beam backgrounds make ~100 junk hits per event
- Hottest strips see hit rates over 1 MHz; lots of pileup
- Read out six samples at 24 ns intervals, fit preamp pulse shape including pileup for $\sigma_t \approx 2$ ns
- Use hit times in track finder to reject junk hits



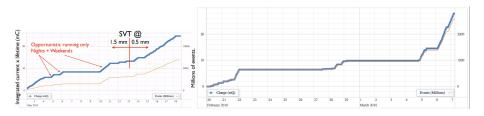
Assembly and installation





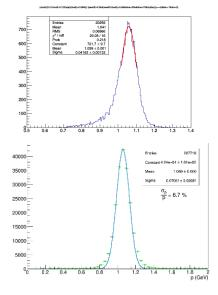
HPS status and run plan

- HPS schedule is constrained by other Hall B experiments (CLAS, PRad)
- Test run (bare-bones SVT, photon beam): May 2012
- ECal-only commissioning run: December 2014
- Engineering run: March-May 2015
 - 1 week (nights and weekends) of physics data at 1.05 GeV and nominal SVT position: about 2 days of beam
- 2.3 GeV physics run February-March 2016
 - 4 weekends of physics data: about 1.5 days of beam so far



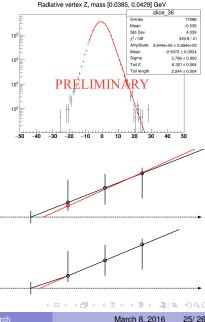
Elastic and Moller scatters

- Elastic scatters (*E* ≈ *E*_{beam}) are a basic normalization and calibration signal
 - Scale and resolution for momentum and energy, time resolution, alignment
 - Rates within 5% of MC
- Moller scatters: $E_{sum} = E_{beam}$, $m = \sqrt{2E_{beam}m_e}$, exact correlation between the two detected particles
 - Mass resolution as expected
 - Tag-and-probe measurement of tracking efficiency: roughly 95%



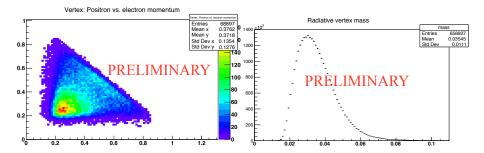
Vertexing tridents

- Multiple scattering distribution leads to Gaussian core and non-Gaussian tail
- Large scatters in L1 can fake a displaced vertex; large scatters in later layers can cause misassociated hits
- Work continues on using both data and MC to characterize tails



Progress and plans for analysis

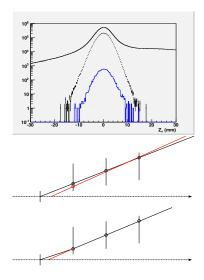
- Finishing detector performance studies, calibrations, alignment
- Preparing bump-hunt and vertexing analyses
- Blinded analysis: only using 10% of the data right now



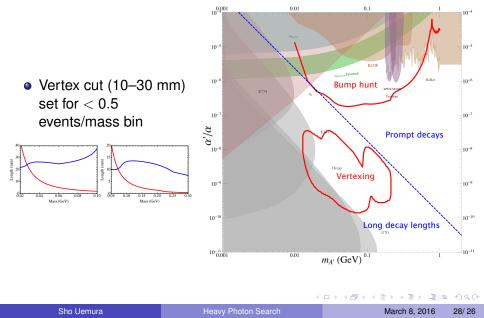
- A - TH

Vertex resolution

- Vertexing search achieves 10⁻⁷ rejection of the trident background
- Misassociated layer 1 hits are the main source of vertex tails



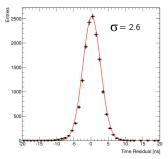
Reach

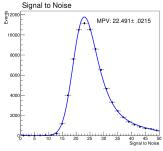


Test run

- 2012 test run with first-attempt design on a very tight schedule
- Developed all the basic elements of our design, and found areas for improvement
- Proved detector performance (timing, S/N, efficiencies)

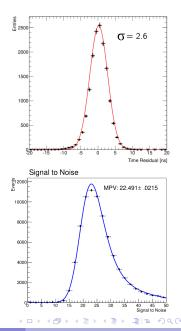






Potential upgrades

- Layer 0: add thin silicon at 5 cm to improve vertex resolution and recoil electron acceptance
- Possible increases in rate and current
- SuperHPS: two-armed spectrometer with much higher luminosity



Detailed reach

- purple, dashed: 1 week of 50nA,
 1.1 GeV beam on a 0.125% target
- blue, dashed: 1 week of 200nA,
 2.2 GeV beam on a 0.125% target
- blue, solid: 3 weeks of 200nA, 2.2 GeV beam on a 0.125% target
- dark green: 2 weeks of 450nA,
 6.6 GeV beam on a 0.25% target,
 detecting A' → e⁺e⁻
- light green: 2 weeks of 450nA, 6.6 GeV beam on a 0.25% target, detecting $A' \rightarrow \mu^+ \mu^-$
- red: the statistical combination of all of the above
- green shaded: 3 months each of 2.2 GeV and 6.6 GeV

Sho Uemura

Heavy Photon Search

