Gamma-ray Space Telescope

Direct constraints on minimal supersymmetry from Fermi observations of Segue 1





Pat Scott (Oskar Klein Centre for Cosmoparticle Physics, Stockholm University) on behalf of the Fermi Large Area Telescope Collaboration

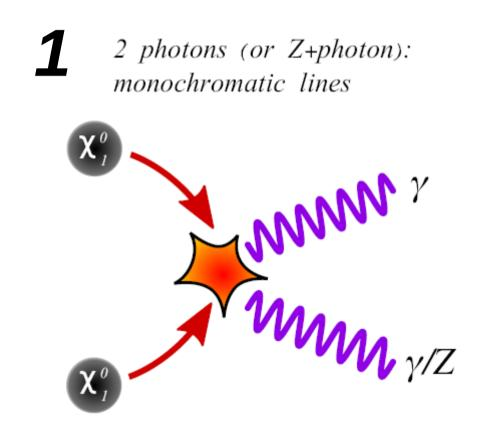
We show the constraints placed upon neutralino dark matter in the Constrained Minimal Supersymmetric Standard Model (CMSSM) by 9 months of Fermi Large Area Telescope observations of the dwarf

spheroidal galaxy Segue 1.

Based on Scott et al, arXiv:0909.3300 (submitted to JCAP)

Abstract

The dwarf galaxy Segue 1 is one of the most promising targets for the indirect detection of dark matter. This poster explains what constraints 9 months of Fermi Large Area Telescope (LAT) data on Segue 1 place upon the Constrained Minimal Supersymmetric Standard Model (CMSSM), with the lightest neutralino as the dark matter particle. We used nested sampling to explore the CMSSM parameter space, simultaneously fitting other relevant constraints from accelerators and the microwave background. These scans included spectral and spatial fits to the Fermi observations, a full treatment of the instrumental response and its related uncertainty, and detailed background models. We also show predicted impacts upon the CMSSM parameter space after 5 years of observations, assuming no signal is observed from Segue 1. Results marginally disfavour models with low neutralino masses and high annihilation cross-sections, though virtually all of these models are already disfavoured by existing experimental or relic density constraints.



Internal bremsstrahlung: hard gamma-ray spectrum **Fig 1:** The three routes from neutralinos to gamma-rays via selfannihilation. The hardest (but typically rarest) channel is directly into monochromatic photon lines. The next hardest and rarest is via internal bremsstrahlung, where a photon is radiated from a virtual charged particle participating in the process. The softest and most common channel is via secondary decay of pions, producing a continuum spectrum. All three

Fig 2: Photon counts observed by Fermi in the region around Segue 1 during the first 9 months of LAT operation in all-sky survey mode. Counts are integrated over all energies between 100MeV and 300 GeV. The red cross shows the exact location of the centre of Segue 1, and the red box shows the region included in our likelihood calculations. In all of our calculations, we assumed the best-fit Einasto dark matter profile found for Segue 1 from kinematic data by Martinez et al (2009, *JCAP* **6**:14).

's

(cm³

<0 V>

log₁₀

,

S

(cm³

 $^{>}$

6 V

log₁₀

0.5

0.5

m_₀ (TeV)

m_o (TeV)

1.5

Scott et al. 2009

Flat priors

Profile likelihood

CMSSM, µ>0

1.5

Segue 5 yr, BF=50

Scott et al. 2009

Flat priors

CMSSM, µ>0

1.5

Profile likelihood

Flat priors

CMSSM, µ>0

1.5

Segue 9 mth, BF=50

Segue 9 mth, BF=1

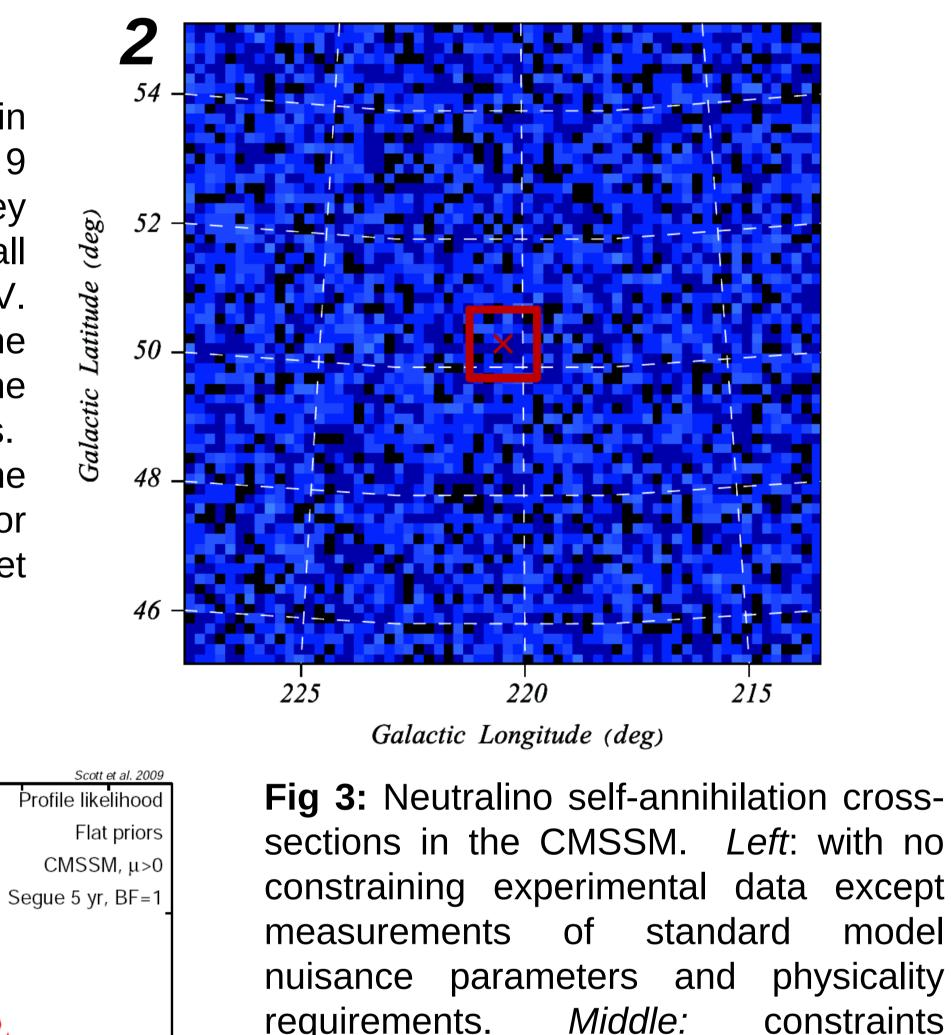
0.5

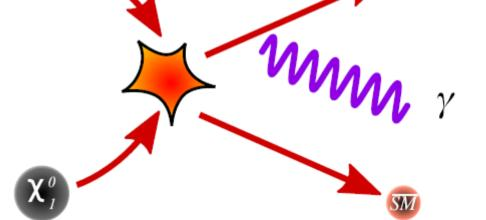
0.5

m_γ₀ (TeV)

mୁ₀ (TeV)

Profile likelihood





Secondary decay:

 \mathbf{X}_{I}^{o}

soft(er) continuum spectrum

process are explicitly included in

our scans.

< \alpha v> (cm³ s⁻¹)]

log₁₀

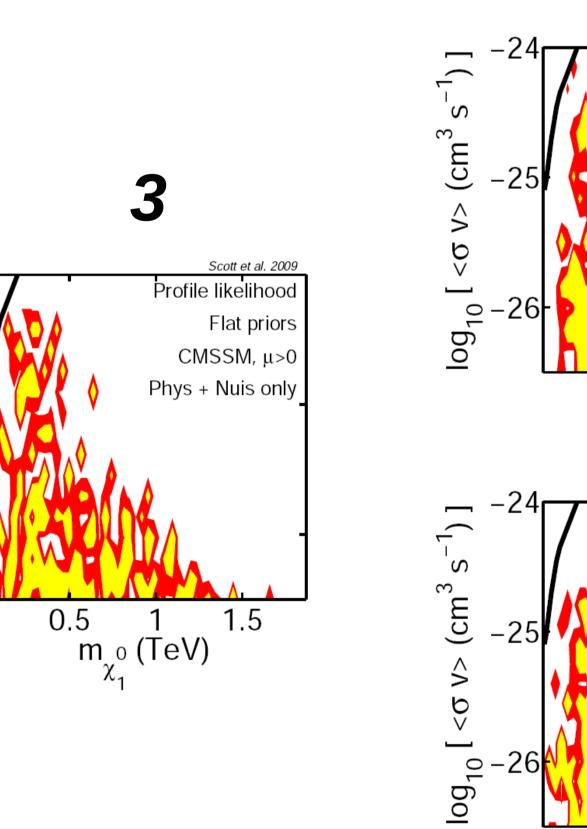


Fig WMAP-compatible annihilation cross-sections in the CMSSM, assuming the neutralino to be the dominant component of dark matter. Favoured regions are as implied existing by experimental data only (left), and with the addition of 9 months Segue Of observations Fermi by (middle). We also show the extrapolated impact of a nonobservation of Segue 1 after 5 years (right). Upper plots show profile likelihoods (where yellow and red indicate 68% and 95% confidence regions respectively), while lower plots show marginalised posterior PDFs solid (where blue contours give 68% and 95% confidence Solid regions). dots indicate posterior means, indicate whereas crosses best-fit points.

constraining experimental data except model physicality requirements. Middle: constraints provided by 9 months of Fermi data on Segue 1, under the most pessimistic optimistic (top) and (bottom) assumptions about the substructure boost factor. *Right:* projected constraints after 5 years of Fermi observations. Colours indicate 68% (yellow) and 95% confidence (red) regions. The preliminary 95% confidence level upper limit on the nnihilation cross-section from 9 months of Fermi data, assuming 100% WIMP annihilation into *b*-quarks, is given for comparison (black curve).

